

Link to the assembly / user instruction movies

Contents

	Page
Range description	2
NEO	4-15
TETRIM	16-27
GENTIS	28-37
Clothes/niche hallway unit	38-51
Switch options for lamps	52-53
Special-sized products, special articles	54-56
Important notes: wall composition / assembly instruction	57

Designed with single units to suit your individual requirements or as a recess solution fitted inch-perfect into the available space, hülsta will welcome you and your guests with a perfect entrance: stylish and confident in terms of design, versatile in terms of functionality and your personal ideas. Whether as a modular combination, recess solution or cabinet system, MULTI-DIELE offers easy access to a coat rack, mirror and all your accessories. It provides a comfortable seat and adds stylish lacquer, natural wood and lighting accents to your entrance. Welcome to your home!





MULTI-DIELE NEO

MULTI-DIELE NEO



Lists of versions

Model no.	Carcase, fronts, clothes panels, frames of open compartments	Price group	Model no.	Open compartments (inside), rear walls	Price group	Fabric no.	Seat upholstery
648 640 641 663	Pure white lacquer White lacquer Grey lacquer Silk grey lacquer		648 640 641 663	Pure white lacquer White lacquer Grey lacquer Silk grey lacquer	1	S451 S453	Artificial leather with structure white Artificial leather with structure taupe
610 600 607 614	High-gloss pure white lacquer * High-gloss white lacquer * High-gloss grey lacquer * High-gloss silk grey lacquer *	 	658 680	Natural oak Core walnut	"	S455	Artificial leather with structure brown grey
658 680	Natural oak Core walnut	II					

^{*} The interior carcase of the high-gloss lacquer versions is in a matching matt lacquer colour.

Material identification artificial leather with

structure: top: 100% polyurethane, below: 41% leather, 39% polyethylene, 20% cotton

MULTI-DIELE NEO

Important notes

Changing versions:

Colour combinations within individual units are possible. In this case please state the model number clearly and separately in the order! If versions from different price groups are exchanged, the higher price group is always charged.

Standard interior fittings:

Fitted wooden shelves are included behind wooden and mirror doors at 2 Raster intervals.

Drawer frames in standard grev

Wall units:

If units are planned as wall units, a wall bracket must be ordered.

Stacked units:

If units are stacked on top of one another, a wall bracket is only to be ordered for the stacked unit(s) if the stacked unit is wider than the floor unit or if the units are stacked in an off-set position

Combinations of floor and wall units:

If floor and wall units are combined within an arrangement, there must not be any skirting boards in the room near the floor units, otherwise they must be removed.

Max. load of wooden and glass shelves (up to $70.4\,\mathrm{cm}$ width) as well as drawers: 25 kg Max. load of wooden and glass shelves (between $70.4\,\mathrm{and}\ 105.6\,\mathrm{cm}$ width): 15 kg

Max. load of wooden and glass shelves (from 105.6 cm width): 10 kg

Max. load of cover shelves: 35 kg per metre length for floor units Max. load of units when used as a seat accommodation: 120 kg for floor units

Please also note any existing maximum load data for individual units which may be stated later and the important notes on the quality of walls at the end of this type list.

hülsta-Push-to-open:

Drawers and flap units with hülsta Push-to-open. All drawers on hidden roller bearings as fully null-out units

Wall units / stacked units

If the 2 Raster units are included as wall units, a maximum load per unit of 15 kg per metre must not be exceeded for reasons of stability! Max. load 15 kg per metre:

52.8 cm width: 7.5 kg 70.4 cm width: 10.0 kg 105 6 cm width: 15 0 kg 140.8 cm width: 20.0 kg

If 4 - 12 Raster units are included as wall units, a maximum load per unit of 40 kg must not be exceeded for reasons of stability

The wall units can only be fitted on absolutely solid walls. Light masonry is not suitable for this purpose

For each project please remember to leave a 2.0 cm gap at the top to be able to mount units.

If units are planned as wall units, a wall bracket must be ordered

If units are stacked on top of one another, a wall bracket is only to be ordered for the stacked unit(s) if the stacked unit is wider than the floor unit or if the units are stacked in an off-set position.

Wall fitting

Important notes: Generally speaking, you as a dealer/qualified fitter are responsible for the correct wall mounting of the units. That is why wall mounting should only be carried out by properly trained and qualified fitters. hülsta supplies materials for mounting units on walls for nearly all the units and which should be used for safety and for constructional reasons. The assembly materials supplied by hülsta (plugs, screws) are only suitable for fitting components on to concrete in firmness class C12/15

For other materials (please see separate materials table in the wall composition chapter) we provide you with an assembly mortar set as an extra order. Please note that this assembly mortar set is also only suitable for the materials listed in the materials table. If walls are made up of other materials (e.g. plastered or lighter wall materials), one should use another method of mounting better suited to the load on site. Please note that if the units are not mounted properly on the wall there is a risk of the units falling down or tipping over - especially when alternative mounting materials acquired on site have been used.

For the reasons stated above it is absolutely essential to enquire about the composition of any walls before signing any contracts

Labelling in type list drawings / assembly notes for wall units

Labelling in type list drawings / assembly notes for wall units

The majority of units have two wall mounting points (= number of base plates), if these are to be fitted as wall units. This is not explicitly mentioned in the type list. If a different number of wall mounting points (= base plates) is required this is marked in the drawings in the type list with numbers in black boxes. Please be sure to note here the information and notes in the "Wall composition" chapter!

Notes on delivery

3

4

The majority of the units are delivered standard as fully connected units (glued) so that the carcase cannot be disassembled. There are however some exceptions to this rule:

Some carcases are delivered as complete units but can be disassembled into individual sections in the final customer's home. These types are marked with a 1 in the type list.

Some carcases are delivered in individual sections because of their size. These types are marked with a 2 in the type list.

The fronts with the number 2 are delivered separately and can therefore always be (dis-)

Information on the sketches

Partitions behind flaps

Partitions are used behind flaps in front widths from 140.8 cm. In the sketches the partitions are shown by dotted lines.



Split drawer frames

Split drawer frames are used for drawers in front widths from 140.8 cm (the partitions are shown by dotted lines in the sketches)

Partitions behind doors

Partitions are used behind doors in front widths from 105.6 cm. In the sketches the partitions are shown by dotted lines.

Order of markings

The markings for the fronts go from left to right and/or from top to bottom.

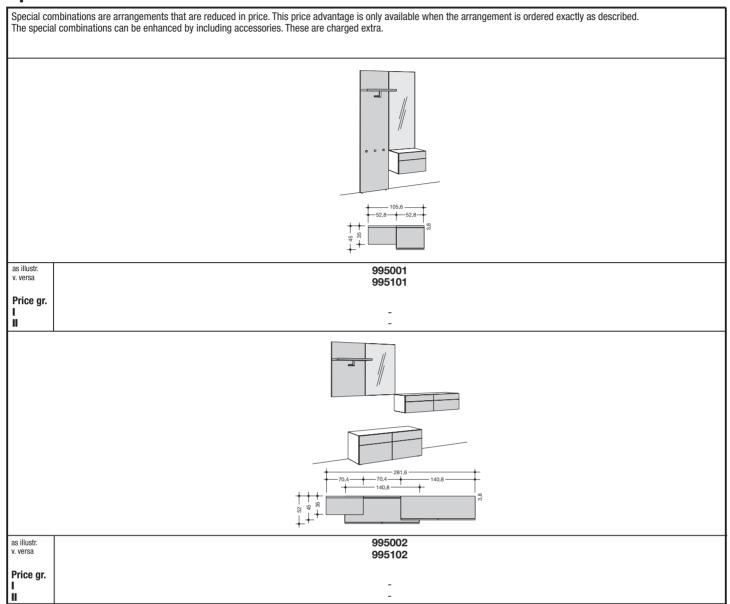


1

2

NEO MULTI-DIELE

Special combinations



Suggested combinations

6

As an alternative to planning an individual unit from the complete range there is the possibility of choosing from specially suggested combinations. This eases planning. Incorporating accessories can enhance the suggested combinations. These are charged extra. as illustr. v. versa 985001 985101 Price gr.

2 Raster units

2 Raster units 35.2 cm high (37,0 cm high incl. 1.8 cm high plinth adjusters), 45.0 cm deep									
	L	52.8 c	m wide	70.4 cm wide		105.6 c	m wide	140.8 cm wide	
	Flap hinge at bottom	lap hinge at bottom 1 drawer 1 flap		1 drawer	1 flap	1 drawer	1 flap	1 drawer	1 flap
		2451	2452	2471	2472	2411	2412	2441	2442
	Price gr. I	- -	- -	- -	- -	- -	- -	- -	- -
			·						
		52.8 ci	m wide	70.4 ci	m wide	105.6 c	m wide	140.8 c	m wide
		2 dra	wers	2 drawers		2 dra	awers	4 drawers	
		24	53	2473		2413		2443	
	Dries an								
	Price gr.		-	-		-			
	II -				105.6 c	m wide	140.8 c	m wide	
						2 drawers; 1 op	en compartment	2 drawers; 1 ope	en compartment
	as illustr. v. versa		<u> </u>		<u>- </u>	24 ¹		244	131 132
	Price gr. I						-		
						105.6 c	em wide	140.8 cm wide	
	Flap hinge at bottom					1 flap; 1 open	compartment	1 flap; 1 open	compartment
	Dring av				as illustr. v. versa	24141 24142		24441 24442	
	Price gr. I II						- -		-

If units are to be included as wall units, a wall bracket must be ordered. If units are stacked on top of one another, a wall bracket is only to be ordered for the stacked	for 52.8 cm width	for 70.4 cm width	for 105.6 cm width	for 140.8 cm width
unit(s) if the stacked unit is wider than the floor unit or if the units are stacked in an off-set position.				
	4528	4704	4105	4140
	-	-	-	-

NEO MULTI-DIELE

3 and 4 Raster units

3 Raster units 52.8 cm high (54.6 cm high incl. 1.8 cm high plinth adjusters), 45.0 or 52.0 cm deep									
52.0 cm deep units cannot be used as wall units!		52.8 c	m wide	70.4 cı	70.4 cm wide		105.6 cm wide		
bo dood do Hall dillio.		2 dra	wers	2 dra	wers	2 dra	wers		
		45.0 cm deep	52.0 cm deep	45.0 cm deep	52.0 cm deep	45.0 cm deep	52.0 cm deep		
		3451	3551	3471	3571	3411	3511		
	Price gr.	-	-	-	-	-	_		
	İI	-	-	-	-	-	-		
		50.0) · ·	70.4	**	105.0	· · ·		
	Flap hinge at		n wide	70.4 ci			cm wide	140.8 c	
	bottom	1 flap; 1	drawer	1 flap; 1	drawer	1 flap; 1	l drawer	2 flaps; 2	drawers
		45.0 cm deep	52.0 cm deep	45.0 cm deep	52.0 cm deep	45.0 cm deep	52.0 cm deep	45.0 cm deep	52.0 cm deep
		3452	3552	3472	3572	3412	3512	3442	3542
	Price gr.	- -	- -	- -	- -	- -	- -	- -	- -
4 Raster units 70.4 cm high									
(72.2 cm high incl. 1.8 cm high plinth adjusters), 45.0 or 52.0 cm deep		52.9 0	m wide	70.4 o	n wido	105.6	om wide		
52.0 cm deep units cannot be used as wall units!		I	awers	70.4 cm wide		105.6 cm wide 3 drawers			
							1		
		45.0 cm deep	52.0 cm deep	45.0 cm deep	52.0 cm deep	45.0 cm deep	52.0 cm deep		
		4451	4551	4471	4571	4411	4511		
	Price gr.								
		-	- -	-	- -	-			
		l					l		
		52.8 ci	m wide	70.4 ci	m wide	105.6 c	cm wide	140.8 c	m wide
			oor	1 d			oors		1 drawer
		45.0 cm deep	52.0 cm deep	45.0 cm deep	52.0 cm deep	45.0 cm deep	52.0 cm deep	45.0 cm deep	52.0 cm deep
	as illustr. v. versa	44521 L 44522 R	45521 L 45522 R	44721 L 44722 R	45721 L 45722 R	4412	4512	44411 44412	45411 45412
	Price gr.	- -	- -	- -	- -	- -	- -	- -	- -
	1 ***			1		I	I	I	

If units are to be included as wall units, a wall bracket must be ordered. If units are stacked on top of one another, a wall bracket is only to be ordered for the stacked	for 52.8	cm width	for 70.4 (cm width	for 105.6	cm width	for 140.8	cm width
unit(s) if the stacked unit is wider than the floor unit or if the units are stacked in an off-set position.	45.0 cm deep	52.0 cm deep						
	4528		4704		4105		4140	
	-		-		-		-	

5 Raster units

5 Raster units 88.0 cm high (89.8 cm high incl. 1.8 cm high plinth adjusters), 45.0 or 52.0 cm deep 52.0 cm deep units cannot be used as wall units!		52.8 c	m wide	70.4 cr	n wide	105.6 cm wide	
be used as wall dilits!		3 dr	awers	3 drawers		3 drawers	
		45.0 cm deep	52.0 cm deep	45.0 cm deep	52.0 cm deep	45.0 cm deep	52.0 cm deep
		5451	5551	5471	5571	5411	5511
	Price gr.	- -	- -	<u>-</u>	- -	- -	- -

must be o	e to be included as wall units, a wall bracket ordered. If units are stacked on top of one ano- ill bracket is only to be ordered for the stacked	for 52.8	cm width	for 70.4	cm width	for 105.6 cm width	
unit(s) if th	he stacked unit is wider than the floor unit or if are stacked in an off-set position.	45.0 cm deep	52.0 cm deep	45.0 cm deep	52.0 cm deep	45.0 cm deep	52.0 cm deep
		4528		4704		4105	
1		-		-		-	

MULTI-DIELE NEO

6 Raster units

o naster units									
6 Raster units 105.6 cm high (107.4 cm high incl. 1.8 cm high plinth adjusters), 33.0 or 45.0 cm deep		35.2 c	L m wide	52.8 ci	L m wide	70.4 ci	L m wide	105.6 c	m wide
		1 0	loor	1 d	loor	1 d	loor	2 d	oors
		33.0 cm deep	45.0 cm deep	33.0 cm deep	45.0 cm deep	33.0 cm deep	45.0 cm deep	33.0 cm deep	45.0 cm deep
		63311 L	64311 L	63511 L	64511 L	63711 L	64711 L	6311	6411
	Drice ar	63312 R	64312 R	63512 R	64512 R	63712 R	64712 R		
	Price gr. I II	- -	-	-	- -	-	-	-	-
		35.2 c	L m wide	52.8 cl	L m wide	70.4 ci	L m wide	105.6 c	m wide
		2 drawe	rs; 1 door	2 drawei	rs; 1 door	2 drawer	s; 1 door	2 drawers	s; 2 doors
		33.0 cm deep	45.0 cm deep	33.0 cm deep	45.0 cm deep	33.0 cm deep	45.0 cm deep	33.0 cm deep	45.0 cm deep
		63321 L 63322 R	64321 L 64322 R	63521 L 63522 R	64521 L 64522 R	63721 L 63722 R	64721 L 64722 R	6312	6412
	Price gr. I II	- -	- -	- -	- -	-	- -	- -	-
				52.8 ca	m wide	70.4 ca	m wide	105.6 c	m wide
	Flap hinge at bottom			3 f	laps	3 fl	aps	3 fl	aps
				33.0 cm deep	45.0 cm deep	33.0 cm deep	45.0 cm deep	33.0 cm deep	45.0 cm deep
				6353	6453	6373	6473	6313	6413
	Price gr.			- -	- -	- -	- -	- -	- -
	<u> </u>								
				52.8 c	m wide	70.4 c	m wide	105.6 c	m wide
					awers		wers	3 dra	
				33.0 cm deep	45.0 cm deep	33.0 cm deep	45.0 cm deep	33.0 cm deep	45.0 cm deep
				6354	6454	6374	6474	6314	6414
	Price gr.			- -	- -	- -	<u>-</u>	- -	<u>-</u>

Wall bracket

	If units are to be included as wall units, a wall bracket must be ordered. If units are stacked on top of one ano- ther, a wall bracket is only to be ordered for the stacked	for 35.2 cm width	for 52.8 cm width	for 70.4 cm width	for 105.6 cm width
- 1	unit(s) if the stacked unit is wider than the floor unit or if the units are stacked in an off-set position.				
		4352	4528	4704	4105
10		-	-	-	-

L/R = Door hinge left/right

8 and 12 Raster units

140.8 cm high incl. 1.8 cm high plinth adjusters), 45.0 cm deep 1 drawer, 1 door 84511 L 84712 R Price gr. II 1 door	o anu 12 nasiei uniis			
84511 L 84712 R Price gr. 1	8 Raster units 140.8 cm high (142.6 cm high incl. 1.8 cm high plinth adjusters), 45.0 cm deep		52.8 cm wide	
Price gr.				
Price gr. 1			84511 L 84512 P	84711 L
1 door		Drice ar	0401211	047 12 N
1 door		1	-	-
S2.8 cm wide 70.4		Ш	-	-
12 Raster units 13 Cm high pind. 1.8 cm high pind adjusters), 45.0 cm deep 1 door 1 d			L 52.8 cm wide	_
Rester units			1 door	1 door
12 Raster units 211.2 cm high 213.0 cm high ind. 1.8 cm high pinh adjusters, 45.0 cm deep Mirror doors with handle in stainless steel look 1 door 1 24511 L 124512 R 1 124712 R Price gr. III 1 mirror door 1 mirror door 1 mirror door 1 mirror door 1 124521 L 124522 R 1 124722 R Price gr. III			84531 L 84532 R	84731 L 84732 R
12 Raster units 211.2 cm high (213.0 cm high incl. 1.8 cm high plints adjusters), 45.0 cm deep				
21.1.2 cm high			-	-
124511 L 124712 R Price gr.	12 Raster units 211.2 cm high (213.0 cm high incl. 1.8 cm high plinth adjusters), 45.0 cm deep Mirror doors with handle in stainless steel look		_	
124512 R			1 door	1 door
1 1 1 1 1 1 1 1 1 1				
1 1 1 1 1 1 1 1 1 1		Price gr.		
1 mirror door 1 24521 L 124522 R Price gr. I			- -	- -
124521 L 124721 L 124722 R Price gr.				
124522 R 124722 R Price gr.				
 			124521 L 124522 R	124721 L 124722 R
			_	_
			-	-

If units are to be included as wall units, a wall bracket must be ordered. If units are stacked on top of one another, a wall bracket is only to be ordered for the stacked	for 52.8 cm width	for 70.4 cm width
unit(s) if the stacked unit is wider than the floor unit or if the units are stacked in an off-set position.		
	4528	4704
	-	-

Clothes panels and mirrors

Clothes panels and n	1111018				
4 Raster clothes panels 70.4 cm high; 3.8 cm thick; 35.0 cm deep incl. hat shelf					
Clothes rod in high-gloss chrome			-4		
for fitting anywhere on walls		52.8 cm wide	70.4 cm wide		
		incl. hat shelf and clothes rod	incl. hat shelf and clothes rod		
		4951	4971		
	Price gr.				
	I II	-	-		
6 Raster clothes panels 105.6 cm high; 3.8 cm thick; 35.0 cm deep incl. hat shelf				fittable horizontally and vertically	fittable horizontally and vertically
Clothes rod in high-gloss chrome					
6 Raster mirrors 105.6 cm high;				,	,,
0.4 cm thick; on 3.2 cm thick grey lac-	<u></u>	52.8 cm wide	70.4 cm wide	52.8 cm wide	70.4 cm wide
quered base plate		incl. hat shelf and clothes rod	incl. hat shelf and clothes rod	Mirror	Mirror
for fitting anywhere on walls		5951	5971	5952	5972
	Price gr. I	- -	- -	-	-
8 Raster mirrors 140.8 cm high; 0.4 cm thick;				fittable horizontally and vertically	fittable horizontally and vertically
on 3.2 cm thick grey lac- quered base plate for fitting anywhere on walls					
				52.8 cm wide	70.4 cm wide
				Mirror 8952	Mirror 8972
				0932	0972
				-	-
12 Raster clothes panels 211.2 cm high; 3.8 cm thick; 35.0 cm deep incl. hat shelf Clothes rod and bag hooks in high-gloss chrome					
12 Raster mirrors 211.2 cm high; 0.4 cm thick; on 3.2 cm thick grey lac- quered base plate			0 0 0		
for fitting anywhere on walls		52.8 cm wide	70.4 cm wide	52.8 cm wide	
		incl. hat shelf, clothes rod and 3 bag hooks	incl. hat shelf, clothes rod and 3 bag hooks	Mirror	
		12951	12971	12952	
	Price gr.	- -	- -	-	
L	1 **	I.	l		E 12 2010 MULTI DIELE

Fitted shelf

Fitted shelf 1.9 cm thick (resp. 2.8 cm thick for 105.6 cm width); for 33.0; 45.0 or 52.0 cm depth													
		for 35.2 cm width for 52.8 cm width for 70.4 cm width for 105.6 cm width								Jth			
		for 33.0 cm depth	for 45.0 cm depth	for 52.0 cm depth	for 33.0 cm depth	for 45.0 cm depth	for 52.0 cm depth	for 33.0 cm depth	for 45.0 cm depth	for 52.0 cm depth	for 33.0 cm depth	for 45.0 cm depth	for 52.0 cm depth
		133	134	137	153	154	157	173	174	177	1103	1104	1107
	Price gr. I	- -	- -	- -	- -	- -	- -	- -	- -	- -	-	- -	- -

Shoe rack

Shoe rack 0.2 cm thick; for 33.0; 45.0 or 52.0 cm depth of metal, silver colour anodised						
Required assembly height: 13.0 cm (for 52.8 cm width)		for 52.8 cm width			for 70.4 cm width	
resp. 9.8 cm (for 70.4 cm width)	for 33.0 cm depth	for 45.0 cm depth	for 52.0 cm depth	for 33.0 cm depth	for 45.0 cm depth	for 52.0 cm depth
	1530 -	1540 -	1570 -	1730 -	1740	1770 -

Seat upholstery

Seat upholstery 5.0 cm high; for 45.0 or 52.0 cm depth Material identification: see range introduction page								
	for 52.8	cm width	for 70.4	cm width	for 105.6	cm width	for 140.8	cm width
	for 45.0 cm depth	for 52.0 cm depth	for 45.0 cm depth	for 52.0 cm depth	for 45.0 cm depth	for 52.0 cm depth	for 45.0 cm depth	for 52.0 cm depth
	753	553	773	573	7103	5103	7143	5143
						,		

NEO MULTI-DIELE

Lamps


This luminaire contains built-in LED lamps of the energy cannot be changed in the luminaire	classes A++ to A. The lame. 12 V	nps LED lamps incl	l. foot switch. A radio rem	note control is possible for charge).	or operation (against a
LED light strip for fitting under wall units	for 35.2 cm width	for 52.8 cm width	for 70.4 cm width	for 105.6 cm width	for 140.8 cm width
	1.6 W	2.8 W	4.7 W	7.1 W	9.8 W
//					
/// //	535	525	705	105	145
Integrated LED spotlamp Ø 7.1 cm; for fitting in units	-	-	2.9 W	-	-
Later fitting is not possible.					
			7941		
			-		

Radio remote control with change of colour temperature

The lamps are normally operated by an external foot switch. The colour temperature of the LED lamps is cold white if a foot switch is used. A 4-channel radio remote control is also available as an alternative, which is charged extra. Several lamps can be operated with each of the 4 channels. All 4 channels can be dimmed separately at the push of a button. The colour temperature of all 4 channels can be set to any level from cold white (approx. 6500 kelvin = the basic setting of the LED lamps) to warm white (approx. 2700 kelvin). If warm white is required, a radio remote control must be ordered. It is also possible to switch all channels on and off simultaneously with the "all on" or "all off" buttons. The radio remote control consists of one transmitter and one receiver. If several receivers are required because of the arrangement of the units, these and the corresponding cables are provided ex-works (no surcharge). The foot switch is omitted when the radio remote control is used.



2119





TETRIM MULTI-DIELE

MULTI-DIELE TETRIM



Lists of versions

Model no.	Carcase, fronts and clothes panels	Price group	Model no.	Open compartments **: Frame version / inside carcase version	Price group	Fabric no.	Seat upholstery
648 640 641 663 610 600 607 614 658 680	Pure white lacquer White lacquer Grey lacquer Silk grey lacquer High-gloss pure white lacquer * High-gloss white lacquer * High-gloss grey lacquer * High-gloss silk grey lacquer * Natural oak Core walnut	 	940 941	bronze-colour / satinised glass, rear-lacquered grey-brown silver-colour / satinised mirror glass	ı	S451 S453 S455	Artificial leather with structure white Artificial leather with structure taupe Artificial leather with structure brown grey

Material identification artificial leather with

structure: top: 100% polyurethane, below: 41% leather, 39% polyethylene, 20% cotton

^{*} The interior carcase of the high-gloss lacquer versions is in a matching matt lacquer colour.

** Open compartments with aluminium frame; frame bronze-colour and interior carcase of satinised glass, rear-lacquered grey-brown or with silver-colour frame and interior carcase of satinised mirror glass. It is not possible to change the colours of the frame and interior

MULTI-DIELE TETRIM

Important notes

Onen compartments:

Open compartments with aluminium frame; frame bronze-colour and interior carcase of satinised glass, rear-lacquered grey-brown or with silver-colour frame and interior carcase of satinised mirror glass. It is not possible to change the colours of the frame and interior carcase. Please be sure to state the required version when ordering!

Standard interior fittings:

Fitted wooden shelves are included behind doors at 2 Raster intervals.

Drawer frames in standard grey

hülsta-Push-to-open:

Drawers, flaps and hinge-doors with hülsta-Push-to-open device. All drawers on hidden bearings as fully pull-out units.

Max. load:

Max. load of wooden and glass (fitted) shelves (up to 70.4 cm width) and drawers: 25 kg Max. load of wooden and glass (fitted) shelves (between 70.4 and 105.6 cm width): 15 kg; from 105.6 cm width: 10 kg Max. load of cover shelves: 35 kg per metre length for floor units.

Max. load of units when used as a seat accommodation: 120 kg for floor units.

Please also note any existing maximum load data for individual units which may be stated later and the important notes on the quality of walls at the end of this type list.

Wall units

If the 2 Raster units are included as wall units, a maximum load per unit of 15 kg per metre must not be exceeded for reasons of stability! Max. load 15 kg per metre:

52.8 cm width: 7.5 kg 70.4 cm width: 10.0 kg 105.6 cm width: 15.0 kg 140.8 cm width: 20.0 kg

If 4 - 12 Raster units are included as wall units, a maximum load per unit of 40 kg must not be exceeded for reasons of stability!

The wall units can only be fitted on absolutely solid walls. Light masonry is not suitable for this

For each project please remember to leave a 2.0 cm gap at the top to be able to mount units.

If units are planned as wall units, a wall bracket must be ordered.

Wall fitting

Important notes: Generally speaking, you as a dealer/qualified fitter are responsible for the correct wall mounting of the units. That is why wall mounting should only be carried out by properly trained and qualified fitters. hülsta supplies materials for mounting units on walls for nearly all the units and which should be used for safety and for constructional reasons. The assembly materials supplied by hülsta (plugs, screws) are only suitable for fitting components on to concrete in firmness class C12/15.

For other materials (please see separate materials table in the wall composition chapter) we provide you with an assembly mortar set as an extra order. Please note that this assembly mortar set is also only suitable for the materials listed in the materials table. If walls are made up of other materials (e.g. plastered or lighter wall materials), one should use another method of mounting better suited to the load on site. Please note that if the units are not mounted properly on the wall, there is a risk of the units falling down or tipping over - especially when alternative mounting

materials acquired on site have been used.

For the reasons stated above it is absolutely essential to enquire about the composition of any walls before signing any contracts.

Notes on delivery

Labelling in type list drawings / assembly notes for wall units

Labelling in type list drawings / assembly notes for wall units

The majority of units have two wall mounting points (= number of base plates), if these are to be fitted as wall units. This is not explicitly mentioned in the type list. If a different number of wall mounting points (= base plates) is required, this is marked in the drawings in the type list with numbers in black boxes. Please be sure to note here the information and notes in the "Wall composition" chapter!

The majority of the units are delivered standard as fully connected units (glued) so that the carcase **cannot be disassembled**. There are however some **exceptions** to this rule:

Some carcases are delivered as complete units but can be disassembled into individual sections in the final customer's home. These types are marked with a 1 in the type list.

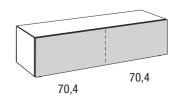
Some carcases are delivered in individual sections because of their size. These types are marked with a 2 in the type list.

The fronts with the number 2 are delivered separately and can therefore always be (dis-)

Information on the sketches

Split drawer frames:

Split drawer frames are used for drawers in front widths of 140.8 cm (the partitions are shown by dotted lines in the sketches)

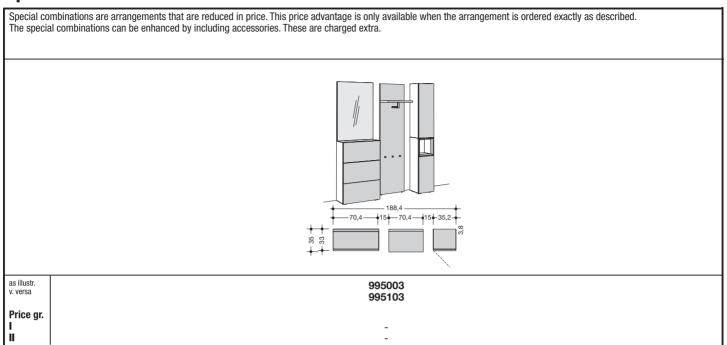


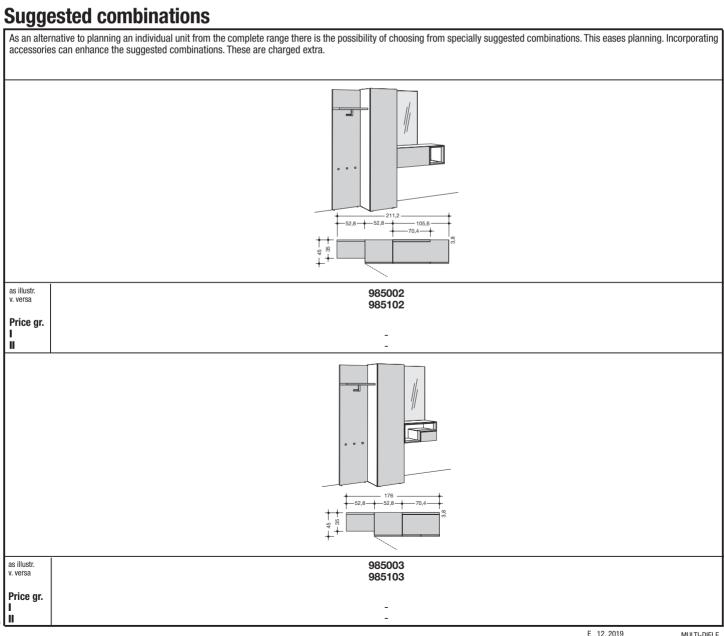
1

2

MULTI-DIELE TETRIM

Special combinations





TETRIM

MULTI-DIELE

2 Raster units

2 Raster units 35.2 cm high (37,0 cm high incl. 1.8 cm high plinth adjusters), 45.0 cm deep

	52.8 c	m wide	70.4 c	m wide	105.6 c	m wide	140.8 0	cm wide
Flap hinge at bottom	1 drawer	1 flap	1 drawer	1 flap	1 drawer	1 flap	1 drawer	1 flap
	2451	2452	2471	2472	2411	2412	2441	2442
Price gr.	- -	- -	- -	- -	- -	- -	- -	- -
			70.4 c	m wide	105.6 c	m wide	140.8 c	em wide
Flap hinge at bottom			1 open compar	tment; 1 drawer	1 flap; 1 open	compartment	1 flap; 1 open	compartment
		as illustr. v. versa		741 742	241 241		24 ²	451 452
Price gr. I				- -	-			-
			70.4 c	m wide				
			1 open co	mpartment				
			24	175				
Price gr. I				- -				

If units are to be included as wall units, a wall bracket must be ordered. If units are stacked on top of one another, a wall bracket is only to be ordered for the stacked	for 52.8 cm width	for 70.4 cm width	for 105.6 cm width	for 140.8 cm width
unit(s) if the stacked unit is wider than the floor unit or if the units are stacked in an off-set position.				
	4528	4704	4105	4140
	-	-	-	-

MULTI-DIELE TETRIM

3 and 4 Raster units

3 Raster units 52.8 cm high (54.6 cm high incl. 1.8 cm high plinth adjusters), 45.0 or 52.0 cm deep 52.0 cm deep units cannot be used as wall units!		52.8 c	m wide	70.4 ci	m wide	105.6 c	em wide	140.8 c	m wide
		2 dra	wers	2 dra	awers	2 dra	wers	2 drawers; 1 op	en compartment
		45.0 cm deep	52.0 cm deep	45.0 cm deep	52.0 cm deep	45.0 cm deep	52.0 cm deep	45.0 cm deep	52.0 cm deep
	as illustr. v. versa	3451	3551	3471	3571	3411	3511	34411 34412	
	Price gr. I II	-	- -	- -	- -	-	-	-	
			m wide	70.4 ci	m wide	105.6 c	em wide	140.8 c	m wide
	Flap hinge at bottom	1 flap; 1	drawer	1 flap; 1	drawer	1 flap; 1	drawer	2 flaps; 2	drawers
		45.0 cm deep	52.0 cm deep	45.0 cm deep	52.0 cm deep	45.0 cm deep	52.0 cm deep	45.0 cm deep	52.0 cm deep
		3452	3552	3472	3572	3412	3512	3442	3542
	Price gr.	- -	- -	- -	- -	- -	- -	- -	- -
4 Raster units 70.4 cm high (72.2 cm high incl. 1.8 cm high plinth adjusters), 45.0 or 52.0 cm deep		52.8 c	m wide	70.4 ci	m wide	105.6 c	em wide		
be used as wall units!		3 dra	awers	3 dra	wers	3 dra	awers		
		45.0 cm deep	52.0 cm deep	45.0 cm deep	52.0 cm deep	45.0 cm deep	52.0 cm deep		
		4451	4551	4471	4571	4411	4511		
	Price gr. I	-	- -	- -	- -	- -	-		
		52.8 c	L	70.4 cr		105.6 c	m wide	140.8 c	m wide
		1 d	oor	1 d	oor	2 do	oors	3 doors;	1 drawer
		45.0 cm deep	52.0 cm deep	45.0 cm deep	52.0 cm deep	45.0 cm deep	52.0 cm deep	45.0 cm deep	52.0 cm deep
	as illustr. v. versa	44521 L 44522 R	45521 L 45522 R	44721 L 44722 R	45721 L 45722 R	4412	4512	44411 44412	45411 45412
	Price gr. I II	- -	- -	- -	-	-	<u>-</u>	- -	-

	If units are to be included as wall units, a wall bracket must be ordered. If units are stacked on top of one another, a wall bracket is only to be ordered for the stacked	for 52.8	cm width	for 70.4 c	m width	for 105.6	cm width	for 140.8	cm width
	unit(s) if the stacked unit is wider than the floor unit or if the units are stacked in an off-set position.	45.0 cm deep	52.0 cm deep						
		4528		4704		4105		4140	
20		-		-		-		-	

TETRIM

MULTI-DIELE

5 Raster units

5 Raster units 88.0 cm high (89.8 cm high incl. 1.8 cm high plinth adjusters), 45.0 or 52.0 cm deep		52.8 c	m wide	ide 70.4 cm wide		105.6 0	cm wide 140.8 cm		m wide
52.0 cm deep units cannot be used as wall units!		3 drawers		3 drawers		3 dra	wers	3 drawers; 1 op	en compartment
		45.0 cm deep	52.0 cm deep	45.0 cm deep	52.0 cm deep	45.0 cm deep	52.0 cm deep	45.0 cm deep	52.0 cm deep
	as illustr. v. versa	5451	5551	5471	5571	5411	5511	54411 54412	
	Price gr. I II	- -	- -	- -	- -	- -	- -	- -	

If units are to be included as wall units, a wall bracket must be ordered. If units are stacked on top of one another, a wall bracket is only to be ordered for the stacked	for 52.8	for 52.8 cm width		m width	for 105.6 cm width for 140		for 140.8	cm width
unit(s) if the stacked unit is wider than the floor unit or if the units are stacked in an off-set position.	45.0 cm deep	52.0 cm deep	45.0 cm deep	52.0 cm deep	45.0 cm deep	52.0 cm deep	45.0 cm deep	52.0 cm deep
	4528		4704		4105		4140	
	-		-		-		-	

MULTI-DIELE TETRIM

6 Raster units

o naster annts									
6 Raster units 105.6 cm high (107.4 cm high incl. 1.8 cm high plinth adjusters), 33.0 or 45.0 cm deep		35.2 c	L m wide	52.8 c	L m wide	70.4 c	L m wide	105.6 c	m wide
		1.0	loor	1.0	loor	1.0	loor	2 de	oors
		33.0 cm deep	45.0 cm deep	33.0 cm deep	45.0 cm deep	33.0 cm deep	45.0 cm deep	33.0 cm deep	45.0 cm deep
		63311 L 63312 R	64311 L 64312 R	63511 L 63512 R	64511 L 64512 R	63711 L 63712 R	64711 L 64712 R	6311	6411
	Price gr.	-	-	-	-	-	- -	-	-
	-	_		_		_		_	<u>-</u>
		35.2 c	L m wide	52.8 c	L m wide	70.4 ci	L m wide	105.6 c	m wide
		2 drawe	rs; 1 door	2 drawer	rs; 1 door	2 drawer	s; 1 door	2 drawers	s; 2 doors
		33.0 cm deep	45.0 cm deep	33.0 cm deep	45.0 cm deep	33.0 cm deep	45.0 cm deep	33.0 cm deep	45.0 cm deep
		63321 L 63322 R	64321 L 64322 R	63521 L 63522 R	64521 L 64522 R	63721 L 63722 R	64721 L 64722 R	6312	6412
	Price gr.	- -	- -	- -	- -	- -	- -	- -	- -
		35.2 c	L m wide	52.8 c	m wide	70.4 cl	m wide	105.6 c	m wide
	Flap hinge at	1 door: 1 ope	n compartment	3 f	laps	3 fl	aps	3 fla	ans
	bottom	33.0 cm deep	45.0 cm deep	33.0 cm deep	45.0 cm deep	33.0 cm deep	45.0 cm deep	33.0 cm deep	45.0 cm deep
		63331 L 63332 R	64331 L 64332 R	6353	6453	6373	6473	6313	6413
	Price gr.	- -	-	-	- -	-	- -	- -	-
		35.2 c	L m wide	52.8 c	m wide	70.4 c	m wide	105.6 c	m wide
		1 door; 1 oper	n compartment	3 dra	awers	3 dra	wers	3 dra	wers
		33.0 cm deep	45.0 cm deep	33.0 cm deep	45.0 cm deep	33.0 cm deep	45.0 cm deep	33.0 cm deep	45.0 cm deep
		63341 L 63342 R	64341 L 64342 R	6354	6454	6374	6474	6314	6414
	Price gr. I	- -	- -				- -	- -	- -
	+			:					

	If units are to be included as wall units, a wall bracket must be ordered. If units are stacked on top of one ano- ther, a wall bracket is only to be ordered for the stacked	for 35.2 cm width	for 52.8 cm width	for 70.4 cm width	for 105.6 cm width
	unit(s) if the stacked unit is wider than the floor unit or if the units are stacked in an off-set position.				
		4352	4528	4704	4105
22		-	-	-	-

8 and 12 Raster units

o and 12 master annu				
8 Raster units 140.8 cm high (142.6 cm high incl. 1.8 cm high plinth adjusters), 45.0 cm deep		52.8 cm wide	70.4 cm wide 1 drawer, 1 door	70.4 cm wide 1 open compartment; 2 doors
	as illustr.	84511 L	84711 L	84721
	v. versa	84512 R	84712 R	84722
	Price gr. I	-	-	-
		L 52.8 cm wide	70.4 cm wide	70.4 cm wide
		1 door	1 door	1 open compartment; 3 drawers
		84531 L 84532 R	84731 L 84732 R	8474
	Price gr. I II		<u>-</u> -	<u>-</u> -
12 Raster units 211.2 cm high (213.0 cm high incl. 1.8 cm high plinth adjusters), 45.0 cm deep Mirror doors with handle in stainless steel look		L 52.8 cm wide	L 70.4 cm wide	
		I	1 door	
		1 door 124511 L 124512 R	124711 L 124712 R	
	Price gr.	- -	- -	
		L 52.8 cm wide	70.4 cm wide	
		1 mirror door 124521 L 124522 R	1 mirror door 124721 L 124722 R	
	Price gr.	- -	- -	
	-			

If units are to be included as wall units, a wall bracket must be ordered. If units are stacked on top of one another, a wall bracket is only to be ordered for the stacked	for 52.8 cm width	for 70.4 cm width	for 70.4 cm width
unit(s) if the stacked unit is wider than the floor unit or if the units are stacked in an off-set position.			
	4528	4704	4704
	-	-	- !

Clothes panels and mirrors

4 Raster clothes panels					
70.4 cm high; 3.8 cm thick;					
35.0 cm deep incl. hat shelf Clothes rod in high-gloss					
chrome					
for fitting anywhere on walls		52.8 cm wide	70.4 cm wide		
		incl. hat shelf and clothes rod	incl. hat shelf and clothes rod		
		4951	4971		
	Price gr.				
	ii	- -	- -		
6 Raster clothes panels 105.6 cm high; 3.8 cm thick; 35.0 cm deep incl. hat shelf				fittable horizontally and vertically	fittable horizontally and vertic
Clothes rod in high-gloss chrome				//	
6 Raster mirrors 105.6 cm high;				,	,
0.4 cm thick; on 3.2 cm thick grey lac-		52.8 cm wide	70.4 cm wide	52.8 cm wide	70.4 cm wide
quered base plate		incl. hat shelf and clothes rod	incl. hat shelf and clothes rod	Mirror	Mirror
for fitting anywhere on walls		5951	5971	5952	5972
	Price gr.				
	I II	-	- -	_	_
8 Raster mirrors 140.8 cm high; 0.4 cm thick;				fittable horizontally and vertically	fittable horizontally and vertic
on 3.2 cm thick grey lac- quered base plate					
for fitting anywhere on walls					#
				52.8 cm wide	70.4 cm wide
				Mirror	Mirror
				8952	8972
	1 1				
40 Bester station was a				-	-
12 Raster clothes panels 211.2 cm high; 3.8 cm thick; 35.0 cm deep incl. hat shelf				-	-
211.2 cm high; 3.8 cm thick:					-
211.2 cm high; 3.8 cm thick; 35.0 cm deep incl. hat shelf Clothes rod and bag hooks in high-gloss chrome 12 Raster mirrors 211.2 cm high; 0.4 cm thick; on 3.2 cm thick grey lac-					-
211.2 cm high; 3.8 cm thick; 35.0 cm deep incl. hat shelf Clothes rod and bag hooks in high-gloss chrome 12 Raster mirrors 211.2 cm high; 0.4 cm thick; on 3.2 cm thick grey lacquered base plate					-
211.2 cm high; 3.8 cm thick; 35.0 cm deep incl. hat shelf Clothes rod and bag hooks in high-gloss chrome 12 Raster mirrors 211.2 cm high; 0.4 cm thick; on 3.2 cm thick grey lac-		a o o	a o o		-
211.2 cm high; 3.8 cm thick; 35.0 cm deep incl. hat shelf Clothes rod and bag hooks in high-gloss chrome 12 Raster mirrors 211.2 cm high; 0.4 cm thick; on 3.2 cm thick grey lacquered base plate		52.8 cm wide	70.4 cm wide	52.8 cm wide	-
211.2 cm high; 3.8 cm thick; 35.0 cm deep incl. hat shelf Clothes rod and bag hooks in high-gloss chrome 12 Raster mirrors 211.2 cm high; 0.4 cm thick; on 3.2 cm thick grey lacquered base plate	Price gr.	52.8 cm wide incl. hat shelf, clothes rod and 3 bag hooks	70.4 cm wide incl. hat shelf, clothes rod and 3 bag hooks	52.8 cm wide	-

TETRIM MULTI-DIELE

Fitted shelf

Fitted shelf 1.9 cm thick (resp. 2.8 cm thick for 105.6 cm width); for 33.0; 45.0 or 52.0 cm depth													
		fo	r 35.2 cm wid	dth	fo	r 52.8 cm wid	dth	foi	70.4 cm wid	dth	for	105.6 cm wid	dth
		for 33.0 cm depth	for 45.0 cm depth	for 52.0 cm depth	for 33.0 cm depth	for 45.0 cm depth	for 52.0 cm depth	for 33.0 cm depth	for 45.0 cm depth	for 52.0 cm depth	for 33.0 cm depth	for 45.0 cm depth	for 52.0 cm depth
		133	134	137	153	154	157	173	174	177	1103	1104	1107
	Price gr. I		- -	-	- -								

Shoe rack

onoo raon						
Shoe rack 0.2 cm thick; for 33.0; 45.0 or 52.0 cm depth of metal, silver colour anodised						
Required assembly height: 13.0 cm (for 52.8 cm width)		for 52.8 cm width			for 70.4 cm width	
resp. 9.8 cm (for 70.4 cm width)	for 33.0 cm depth	for 45.0 cm depth	for 52.0 cm depth	for 33.0 cm depth	for 45.0 cm depth	for 52.0 cm depth
	1530	1540	1570	1730	1740	1770
	-	-	-	-	-	-

Seat upholstery

Seat upholstery 5.0 cm high; for 45.0 or 52.0 cm depth Material identification: see range introduction page								
	for 52.8	cm width	for 70.4 (cm width	for 105.6	cm width	for 140.8	cm width
	for 45.0 cm depth	for 52.0 cm depth	for 45.0 cm depth	for 52.0 cm depth	for 45.0 cm depth	for 52.0 cm depth	for 45.0 cm depth	for 52.0 cm depth
	753 -	553 -	773 -	573 -	7103 -	5103 -	7143 -	5143 -

TETRIM MULTI-DIELE

Lamps

This luminaire contains built-in LED lamps of the energy cannot be changed in the luminaire	classes A++ to A. The lar e. 12 V	mps LED lamps incl	I. foot switch.	A radio rem su	radio remote control is possible for operation (against a surcharge).		
LED light strip for fitting under wall units	for 35.2 cm width	for 52.8 cm width	for 70.4 c	m width	for 105.6 cm width	for 140.8 cm width	
// \	1.6 W	2.8 W	4.7	W	7.1 W	9.8 W	
	535	525	70	5	105	145	
Integrated LED spotlamp	-	-	2.9		-	-	
Ø 7.1 cm; for fitting in units Later fitting is not possible.							
			79	41			
LED frame lamps for fitting in frame of open compartments			-	Frame form:		14.5 W	
	Frame form:	9.0 W	,	Frame form:	MARKET LANGE	17.2 W	
	Frame form:	14.5 V	V	Frame form:	The state of the s	: 17.2 W	
				Frame form:	W W W W	22.7 W	
		540 -			550 -		

NEW Radio remote control with change of colour temperature

The lamps are normally operated by an external foot switch. The colour temperature of the LED lamps is cold white if a foot switch is used. A 4-channel radio remote control is also available as an alternative, which is charged extra. Several lamps can be operated with each of the 4 channels. All 4 channels can be dimmed separately at the push of a button. The colour temperature of all 4 channels can be set to any level from cold white (approx. 6500 kelvin = the basic setting of the LED lamps) to warm white (approx. 2700 kelvin). If warm white is required, a radio remote control must be ordered. It is also possible to switch all channels on and off simultaneously with the "all on" or "all off" buttons. The radio remote control consists of one transmitter and one receiver. If several receivers are required because of the arrangement of the units, these and the corresponding cables are provided ex-works (no surcharge). The foot switch is omitted when the radio remote control is used.



2119

26





GENTIS MULTI-DIELE

MULTI-DIELE GENTIS



Lists of versions

Model no.	Carcase, fronts	Price group	Model no.	Accent units: Carcase, fronts and clothes panels	Price group	Fabric no.	Seat uphoistery
648 640 641 663 610 600 607 614	Pure white lacquer White lacquer Grey lacquer Silk grey lacquer High-gloss pure white lacquer * High-gloss white lacquer * High-gloss grey lacquer * High-gloss grey lacquer *	 	648 640 641 663 610 600 607 614 658 680 693 697 694	Pure white lacquer White lacquer Grey lacquer Silk grey lacquer High-gloss pure white lacquer * High-gloss white lacquer * High-gloss grey lacquer * High-gloss silk grey lacquer * Natural oak Core walnut Knotted oak Knotted oak anthracite Knotted core walnut		S451 S453 S455	Artificial leather with structure white Artificial leather with structure taupe Artificial leather with structure brown grey

^{*} The interior carcase of the versions pure white lacquer, white lacquer, high-gloss pure white lacquer and high-gloss white lacquer is in a matt white lacquer version. The same applies to the straight outer side of the units with rounded end at one side.

The interior carcase of the versions grey lacquer, silk grey lacquer, high-gloss grey lacquer and high-gloss silk grey lacquer is in a matt grey lacquer version. The same applies to the straight outer side of the units with rounded end at one side.

Material identification artificial leather with

structure: top: 100% polyurethane, below: 41% leather, 39% polyethylene, 20% cotton

GENTIS MULTI-DIELE

Important notes

Glass versions

Outer glass sides of 8 Raster units with accent rear wall of bronzed glass

Accent units, accent rear wall:

Carcase and front as well as accent rear wall also in the versions knotted oak, knotted oak anthracite and knotted core walnut possible.

The interior carcase of the versions pure white lacquer, white lacquer, high-gloss pure white lacquer and high-gloss white lacquer is in a matt white lacquer version. The same applies to the straight outer side of the units with rounded end at one side. The interior carcase of the versions grey lacquer, silk grey lacquer, high-gloss grey lacquer and high-gloss silk grey lacquer is in a matt grey lacquer version. The same applies to the straight outer side of the units with rounded

Standard interior fittings:

Fitted wooden shelves are included behind doors at 2 Raster intervals.

Functional frame:

Functional frame always in white lacquer.

Wall units:

If units are planned as wall units, a wall bracket must be ordered.

Drawer frames in grey

Combinations of floor and wall units:

If floor and wall units are combined within an arrangement, there must not be any skirting boards in the room near the floor units, otherwise they must be removed.

Max load:

Max. load of wooden and glass shelves (up to 70.4 cm width) as well as drawers: 25 kg Max. load of wooden and glass shelves (between 70.4 and 105.6 cm width): 15 kg; from 105.6 cm width: 10 kg

Max. load of cover shelves: 35 kg per metre length for floor units.

Max. load of units when used as a seat accommodation: 120 kg for floor units.

Please also note any maximum loads which may be stated in the type list for the individual units!

hülsta-Push-to-open:

Drawers and flap units with hülsta Push-to-open. All drawers on hidden roller bearings as fully pull-out units

Labelling in type list drawings / assembly notes for wall units

Labelling in type list drawings / assembly notes for wall units

The majority of units have two wall mounting points (= number of base plates), if these are to be fitted as wall units. This is not explicitly mentioned in the type list. If a different number of wall mounting points (= base plates) is required. this is marked in the drawings in the type list with numbers in black boxes. Please be sure to note here the information and notes in the "Wall composition" chapter!



Notes on delivery:

Notes on delivery

The majority of the units are delivered standard as **fully connected units (glued)** so that the carcase cannot be disassembled. There are however some exceptions to this rule:

Some carcases are delivered as complete units but can be disassembled into individual sections in the final customer's home. These types are marked with



Some carcases are delivered in individual sections because of their size. These types are marked with a 2 in the type list.

The fronts with the number 2 are delivered separately and can therefore always be (dis-)

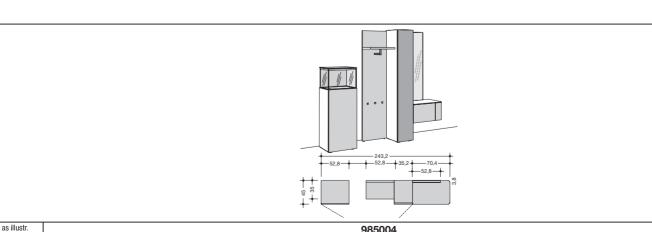
Wall fitting

Important notes: Generally speaking, you as a dealer/qualified fitter are responsible for the correct wall mounting of the units. That is why wall mounting should only be carried out by properly trained and qualified fitters. hülsta supplies materials for mounting units on walls for nearly all the units and which should be used for safety and for constructional reasons. The assembly materials supplied by hülsta (plugs, screws) are only suitable for fitting components on to concrete in firmness class C12/15.

For other materials (please see separate materials table in the wall composition chapter) we provide you with an assembly mortar set as an extra order. Please note that this assembly mortar set is also only suitable for the materials listed in the materials table. If walls are made up of other materials (e.g. plastered or lighter wall materials), one should use another method of mounting better suited to the load on site. Please note that if the units are not mounted properly on the wall, there is a risk of the units falling down or tipping over — especially when alternative mounting materials acquired on site have been used. For the reasons stated above it is absolutely essential to enquire about the composition of any walls before signing any contracts.

Suggested combinations

As an alternative to planning an individual unit from the complete range there is the possibility of choosing from specially suggested combinations. This eases planning. Incorporating accessories can enhance the suggested combinations. These are charged extra.



985104 Price gr. Ш Ш E 12. 2019

2 Raster units with rounded end at one side

2 Raster units with rounded end at one side			2 Ra	aster units with ro	unded end at one	side	
36.2 cm high (38.0 cm high incl. 1.8 cm high plinth adjusters), 45.0 cm deep							
		70.4.0	52,8	88.0 cr	70,4	122.24	105,6 cm wide
	Flap hinge at	1 drawer	m wide 1 flap	1 drawer	1 flap	1 drawer	1 flap
	bottom						·
	as illustr. v. versa	24761 24762	24771 24772	24811 24812	24821 24822	24211 24212	24221 24222
	Price gr. I II	-	- -	-	- -	- -	- -
Drawer for end unit left (L; as illustr.) or right (R; vice versa)		291L -	292R -	291L -	292R -	291L -	292R -
Hinge-door for end unit left (L; as illustr.) or right (R; vice versa)		281L -	282R -	281L -	282R -	281L -	282R -
Wall bracket If units are planned as wall units, a wall bracket must be ordered.		29	55	27	75	21	05
Max. load: 40 kg			-				-
Functional frame for floor units The units can be planned optionally with a functional frame for floor units. Functional frame for wall assembly If you plan a functional frame for wall assembly, you require an extra wall bracket. In this case the plinth adjusters are							
omitted. Max. load: 40 kg		Functional frame for floor units	Functional frame for wall assembly	Functional frame for floor units	Functional frame for wall assembly	Functional frame for floor units	Functional frame f wall assembly
		252 -	253 -	272 -	273 -	2102 -	2103 -
Lamp for functional frame The functional frame can be fitted with an optional LED lamp. LED lamp incl. footswitch. Lamp switch optionally with a remote control unit (against surcharge). Later fitting is not possible. This luminaire contains built-in LED lamps of the energy		8.0 W	12.0 W	9.5 W	15.5 W	12.5 W	21.0 W
classes A++ to A. The lamps cannot be changed in the luminaire. 12 V		2	54	27	74	21	04

3 Raster units with rounded end at one side

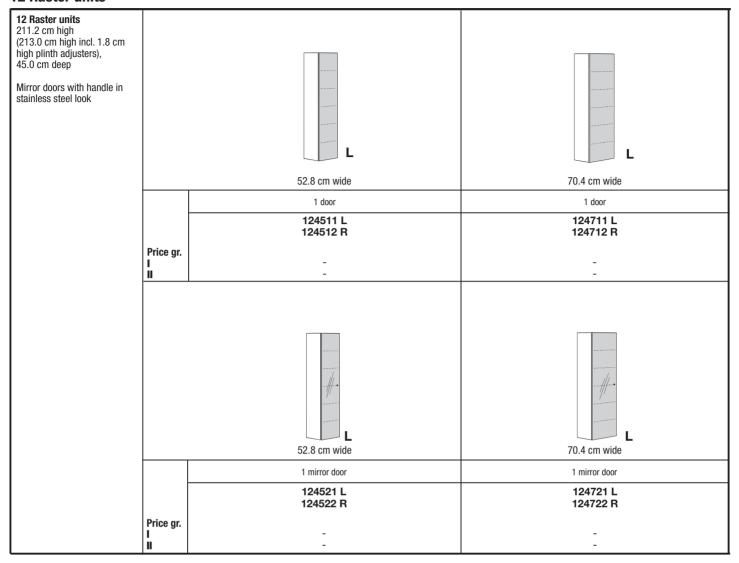
3 Raster units with rounded end at one side			3 Ra	aster units with ro	unded end at one	side	
53.8 cm high (55.6 cm high incl. 1.8 cm high plinth adjusters), 45.0 cm deep							
			52,8	I	70,4		105,6
			m wide	88.0 cı		!	cm wide
	Flap hinge at bottom	2 drawers	Top: 1 drawer Bottom: 1 flap	2 drawers	Top: 1 drawer Bottom: 1 flap	2 drawers	Top: 1 draw Bottor 1 flag
	as illustr. v. versa	34761 34762	34771 34772	34811 34812	34821 34822	34211 34212	3422 3422
	Price gr. I II	- -	-		-	-	
Drawer for end unit left (L; as illustr.) or right (R; vice versa)		391L -	392R -	391L -	392R -	391L -	392F
Hinge-door for end unit left (L; as illustr.) or right (R; vice versa)		381L -	382R -	381L -	382R -	381L -	382F -
Wall bracket If units are planned as wall units, a wall bracket must be ordered.					_		
Max. load: 40 kg		2:	55 -	27		21	105 -
Functional frame for floor units The units can be planned optionally with a functional frame for floor units. Functional frame for wall assembly If you plan a functional frame for wall assembly, you require an extra wall bracket. In this case the plinth adjusters are							
omitted. Max. load: 40 kg		Functional frame for floor units	Functional frame for wall assembly	Functional frame for floor units	Functional frame for wall assembly	Functional frame for floor units	Functional fr wall asse
		352 -	353 -	372 -	373 -	3102 -	3103
Lamp for functional frame The functional frame can be fitted with an optional LED lamp. LED lamp incl. footswitch. Lamp switch optionally with a remote control unit (against surcharge). Later fitting is not possible.		11.0 W	15.5 W	12.5 W		15.0 W	
This luminaire contains built-in LED lamps of the energy classes A++ to A. The lamps cannot be changed in the luminaire. 12 V		3:	5 4	37	74	1-10-10	104

4 Raster units with rounded end at both sides

4 Raster units with rounded end at both sides 71.4 cm high			4 Ras	ster units with rou	nded end at both	sides	
(73.2 cm high incl. 1.8 cm high plinth adjusters), 45.0 cm deep							
		10:			3	70,4	
	Flap hinge at bottom	140.8 c 3 drawers	Top/Centre: 2 drawers	3 drawers with split drawer	Top/Centre: 2 drawers with	176.0 d Left: 1 door Right: 3 drawers	cm wide Left: 1 door Top right/Centre:
			Bottom: 1 flap	frames	split drawer frames Bottom: 1 flap with 1 par- tition	ingii. 3 diawei3	2 drawers Bottom right: 1 flap
	as illustr. v. versa	4442	4443	4461	4462	44631 44632	44641 44642
	Price gr. I II	-	- -	- -	-	- -	-
Drawer for end unit optionally left (L) and/or right (R)		491L -	492R	491L -	492R	491L -	492R -
Hinge-door for end unit optionally left (L) and/or right (R)		481L -	482R -	481L -	482R -	481L -	482R -
Wall bracket If units are planned as wall units, a wall bracket must be ordered. Max. load: 40 kg		21	05	21	45		45 -
Functional frame for floor units The units can be planned optionally with a functional frame for floor units. Functional frame for wall assembly If you plan a functional frame for wall assembly, you require an extra wall bracket. In this case the plinth adjusters are omitted.							
Max. load: 40 kg		Functional frame for floor units	Functional frame for wall assembly	Functional frame for floor units	Functional frame for wall assembly	Functional frame for floor units	Functional frame fo wall assembly
		4102 -	4103 -	4142 -	4143 -	4142 -	4143 -
Lamp for functional frame The functional frame can be fitted with an optional LED lamp. LED lamp incl. footswitch. Lamp switch optionally with a remote control unit (against surcharge). Later fitting is not possible. This luminaire contains built-in LED lamps of the energy classes A++ to A. The lamps cannot be changed in the luminaire. 12 V		17.5 W	26.0 W	18.5 W	27.0 W	18.5 W	27.0 W
		41	04	41	44	41	44

GENTIS MULTI-DIELE

12 Raster units



If units are to be included as wall units, a wall bracket must be ordered. If units are stacked on top of one another, a wall bracket is only to be ordered for the stacked	for 52.8 cm width	for 70.4 cm width
unit(s) if the stacked unit is wider than the floor unit or if the units are stacked in an off-set position.		
	255	275
	-	-

MULTI-DIELE GENTIS

8 Raster units with accent rear wall

8 Raster units with accent rear wall	8 Raster units with accent rear wall			
141.8 cm high (143.6 cm high incl. 1.8 cm high plinth adjusters), 45.0 cm deep				
Cannot be fitted as a wall unit!				
		L		
		52.8 cm wide 1 door with glass panel	105.6 cm wide 2 doors with glass panel	
		84551 L 84552 R	8411	
	Price gr. I II	- -	- -	
Functional frame for floor units The units can be planned optionally with a functional frame for floor units.				
		Functional frame for floor units	Functional frame for floor units	
		852 -	81020 -	
Lamp for functional frame The functional frame can be fitted with an optional LED lamp. LED lamp incl. footswitch. Lamp switch optionally with a remote control unit (against surcharge). Later fitting is not possible. This luminaire contains built-in LED lamps of the energy classes A++ to A. The lamps cannot be changed in the luminaire. 12 V		21.5 W	25.5 W	
		854 -	81040 -	
Integrated LED spotlamps for cabinets Ø 7.1 cm		2.9 W	2x 2.9 W	
The cabinets can be fitted with optional integrated LED spotlamps. Integrated LED spotlamps incl. footswitch. Lamp switch optionally with a remote control unit (against surcharge). This luminaire contains built-in LED lamps of the energy classes A++ to A. The lamps cannot be changed in the luminaire. 12 V				
Note: For type 8411 two integrated LED spotlamps must be ordered!				

6, 8 and 12 Raster accent units

6 Raster wall accent unit 105.6 cm high; 33.0 cm deep		6 Raster wall accent unit	8 Raster wall accent unit	12 Raster floor accent unit
8 Raster wall accent unit 140.8 cm high; 33.0 cm deep 12 Raster floor accent unit 211.2 cm high (213.0 cm high incl. 1.8 cm high plinth adjusters); 45.0 cm deep		35.2 cm wide 1 door; 2 fitted shelves	35.2 cm wide 1 door; 3 fitted shelves	35.2 cm wide 1 door; 5 fitted shelves
	Price gr. I II	63351 L 63352 R - -	83351 L 83352 R - -	124351 L 124352 R - -
Functional frame for wall assembly If you plan a functional frame for wall assembly for the wall accent units, you do not require an extra wall bracket. Max. load: 20 kg Functional frame for floor units The units can be planned optionally with a functional frame for floor units.				
		Functional frame for wall assembly	Functional frame for wall assembly	Functional frame for floor units
		636	836	12320 -
Lamp for functional frame The functional frame can be fitted with an optional LED lamp. LED lamp incl. footswitch. Lamp switch optionally with a remote control unit (against surcharge). Later fitting is not possible. This luminaire contains built-in LED lamps of the energy classes A++ to A. The lamps cannot be changed in the luminaire. 12 V		19.5 W	22.5 W	28.5 W
			> \ \ \ \ \ \ \ \ \ \ \ \ \ \ \ \ \ \ \	>

Clothes panels and mirrors

4 Raster clothes panels 70.4 cm high; 3.8 cm thick; 35.0 cm deep incl. hat shelf Clothes rod in high-gloss chrome					
for fitting anywhere on walls		EQ 0 om wide	70.4 om wide		
for fitting anywhere on wans		52.8 cm wide	70.4 cm wide		
		4951	4971		
	Price gr.				
	I	- -	- -		
6 Raster clothes panels	III	-	-		
105.6 cm high; 3.8 cm thick; 35.0 cm deep incl. hat shelf				fittable horizontally and vertically	fittable horizontally and vertica
Clothes rod in high-gloss chrome 6 Raster mirrors		<u> </u>		/	
105.6 cm high; 0.4 cm thick;					
on 3.2 cm thick grey lacquered base plate		52.8 cm wide	70.4 cm wide	52.8 cm wide	70.4 cm wide
for fitting anywhere on walls		incl. hat shelf and clothes rod	incl. hat shelf and clothes rod	Mirror	Mirror
ioi iittiiig ariywiicie oii walis	Duino au	5951	5971	5952	5972
	Price gr.	-	-		
	II III	- -	- -	-	-
8 Raster mirrors 140.8 cm high; 0.4 cm thick; on 3.2 cm thick grey lac-				fittable horizontally and vertically	fittable horizontally and vertica
quered base plate for fitting anywhere on walls					#
				52.8 cm wide	70.4 cm wide
				Mirror	Mirror
				8952	8972
12 Raster clothes panels				8952 	8972
12 Raster clothes panels 211.2 cm high; 3.8 cm thick; 35.0 cm deep incl. hat shelf Clothes rod and bag hooks in high-gloss chrome				-	
211.2 cm high; 3.8 cm thick; 35.0 cm deep incl. hat shelf Clothes rod and bag hooks in			o o o		
211.2 cm high; 3.8 cm thick; 35.0 cm deep incl. hat shelf Clothes rod and bag hooks in high-gloss chrome 12 Raster mirrors 211.2 cm high; 0.4 cm thick; on 3.2 cm thick grey lac-				-	
211.2 cm high; 3.8 cm thick; 3.0 cm deep incl. hat shelf Clothes rod and bag hooks in high-gloss chrome 12 Raster mirrors 211.2 cm high; 0.4 cm thick; on 3.2 cm thick grey lacquered base plate		o o o			
211.2 cm high; 3.8 cm thick; 3.0 cm deep incl. hat shelf Clothes rod and bag hooks in high-gloss chrome 12 Raster mirrors 211.2 cm high; 0.4 cm thick; on 3.2 cm thick grey lacquered base plate		52.8 cm wide	70.4 cm wide	52.8 cm wide	
211.2 cm high; 3.8 cm thick; 3.0 cm deep incl. hat shelf Clothes rod and bag hooks in high-gloss chrome 12 Raster mirrors 211.2 cm high; 0.4 cm thick; on 3.2 cm thick grey lacquered base plate	Price gr.	52.8 cm wide incl. hat shelf, clothes rod and 3 bag hooks	70.4 cm wide incl. hat shelf, clothes rod and 3 bag hooks	52.8 cm wide	

GENTIS MULTI-DIELE

Fitted shelf

Fitted shelf 1.9 cm thick; for 33.0 or 45.0 cm depth						
		for 35.2	cm width	for 52.8 cm width	for 70.4 cm width	for 105.6 cm width
		for 33.0 cm depth	for 45.0 cm depth			
		133	1340	154	174	1104
	Price gr.					
	h	-	-	- -	- -	- -
	III	-	-	_	_	_

Shoe rack

Shoe rack 0.2 cm thick; for 45.0 cm depth		
of metal, silver colour anodised		
Required assembly height: 13.0 cm (for 52.8 cm width)		
resp. 9.8 cm (for 70.4 cm width)	for 52.8 cm width	for 70.4 cm width
	for 45.0 cm depth	for 45.0 cm depth
	1540 -	1740 -

Seat upholstery

Seat upholstery 5.0 cm high; for 45.0 cm depth Material identification: see range introduction page			
	for 52.8 cm width	for 70.4 cm width	for 105.6 cm width
	for 45.0 cm depth	for 45.0 cm depth	for 45.0 cm depth
	753 -	773 -	7103 -

NEW

Radio remote control with change of colour temperature

The lamps are normally operated by an external foot switch. The colour temperature of the LED lamps is cold white if a foot switch is used. A 4-channel radio remote control is also available as an alternative, which is charged extra. Several lamps can be operated with each of the 4 channels. All 4 channels can be dimmed separately at the push of a button. The colour temperature of all 4 channels can be set to any level from cold white (approx. 6500 kelvin = the basic setting of the LED lamps) to warm white (approx. 2700 kelvin). If warm white is required, a radio remote control must be ordered. It is also possible to switch all channels on and off simultaneously with the "all on" or "all off" buttons. The radio remote control consists of one transmitter and one receiver. If several receivers are required because of the arrangement of the units, these and the corresponding cables are provided ex-works (no surcharge). The foot switch is omitted when the radio remote control is used.



2119

CLOTHES/NICHE HALLWAY UNIT



Lists of versions

Model no.	Wardrobe outer carcase and front	Price group	Model no.	Wardrobe interior carcase	Model no.	Niche compartment
648 640 641 663 610 600 607 614 658 680	Pure white lacquer White lacquer Grey lacquer Silk grey lacquer High-gloss pure white lacquer High-gloss white lacquer High-gloss grey lacquer High-gloss silk grey lacquer Natural oak Core walnut		045 046	White lacquer Grey lacquer	658 680	Natural oak Core walnut

Changing versions:
With the hinge-door wardrobes and the functional hinge-door wardrobes you can choose the carcase and the front in a different version. Please state this clearly in the order. When versions from different price groups are exchanged, the higher vice group is always exhanged. price group is always charged.

Fabric no.	Seat upholstery
S451	Artificial leather with structure white
S453	Artificial leather with structure taupe
S455	Artificial leather with structure brown grey

Material identification artificial leather with structure:

top: 100% polyurethane, below: 41% leather, 39% polyethylene, 20% cotton

Handle versions for hinge-doors

Handle 057 / 058 Handle 058	Handle 011	Handle 063 / 064	Handle 046 / 047	Handle 014 / 015	Handle 012	Handle 029 / 030	Handle 048 / 049	Handle 026 / 013	Handle 031	Handle 052 / 060
= standard handle Handle height: 5.6 cm	Handle height: 24.0 cm	Handle height: 5.6 cm	Handle height: 6.3 cm	Handle height: 24.8 cm	Handle height: 24.9 cm matching version	Handle height: 77.0 cm	Handle height: 114.0 cm	Handle height: 114.9 cm	Handle height: 175.8 cm matching version	Handle height = door height
High-gloss chrome	Matt chrome	White lacquer	High-gloss chrome	High-gloss chrome	Matt chrome/ Wood/lacquer version	High-gloss chrome	High-gloss chrome	High-gloss chrome	Wood/lacquer version	High-gloss chrome
057	011	063	047	014	012	029	049	026	031	052
Matt chrome		Grey lacquer	Matt chrome	Matt chrome		Matt chrome	Matt chrome	Aluminium colour		Matt chrome
058		064	046	015		030	048	013		060
without surcharge	without surcharge	without surcharge	without surcharge	without surcharge	without surcharge	Surcharge per handle: -	Surcharge per handle: -	Surcharge per handle: -	Surcharge per handle: -	Surcharge per handle:

With the **hinge-door wardrobes** you can choose between different handles. The desired handle and the desired wood/lacquer version for matching handles must always be stated in the order. Handles for high-gloss lacquer fronts are in matt lacquer in the matching colour. With the **functional hinge-door wardrobes** only handle 057/058 can be supplied.

If no details of the handle are stated in the order, the standard handle 058 is supplied.

Maximum loads

Max. loads

Max. load of wooden shelves (up to 58 cm width): 35 kg

Max. load of wooden shelves (between 58 and 98 cm width): 30 kg Max. load of wooden shelves (from 98 cm width) as well as drawers: 25 kg

Max. load of wooden shelves (from 98 cm width) as well as drawers: 25 kg Max. load of units when used as a seat accommodation: 120 kg for floor units.

Wall fitting

Important notes: Generally speaking, you as a dealer/qualified fitter are responsible for the correct wall mounting of the units. That is why wall mounting should only be carried out by properly trained and qualified fitters. hülsta supplies materials for mounting units on walls for nearly all the units and which should be used for safety and for constructional reasons. The assembly materials supplied by hülsta (plugs, screws) are only suitable for fitting components on to concrete in firmness class C12/15. For other materials (please see separate materials table in the wall composition chapter) we provide you with an assembly mortar set as an extra order. Please note that this assembly mortar set is also only suitable for the materials listed in the materials table. If walls are made up of other materials (e.g. plastered or lighter wall materials), one should use another method of mounting better suited to the load on site. Please note that if the units are not mounted properly on the wall, there is a risk of the units falling down or tipping over — especially when alternative mounting materials acquired on site have been used.

For the reasons stated above it is absolutely essential to enquire about the composition of any walls before signing any contracts.

Suggested combinations

As an alternative to planning an individual unit from the complete range there is the possibility of choosing from specially suggested combinations. This eases planning. Incorporating accessories can enhance the suggested combinations. These are charged extra. as illustr v. versa 981002 981102 Price gr. 981001 981101 Price gr.

(Functional) Hinge-door wardrobes

Notes on planning wardrobes according to the endless assembly principle

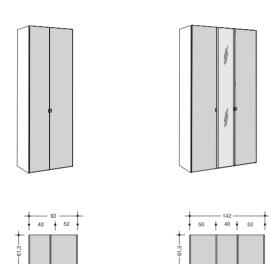
(Functional) Hinge-door wardrobes can be planned endlessly and combined with one another. Due to the various element widths one can create many total wardrobe widths. In this way the available floor space can be exploited to the full. For each wardrobe combination, the first element on the left is considered to be the basic unit, incorporating both outer side-sections. One can only include one basic unit in each combination. When adding on extension units, the right-hand side-section of the basic unit is employed as the end side-section of the complete combination. In the case of single-door (functional) hinge-door units one can choose between left- and right-hand hinges. The graphics shown below give you an excerpt from our wardrobe assortment.

Standard interior fittings per unit: 2 fitted shelves, 1 clothes rod.

Wardrobe interior fittings optionally in white lacquer (standard) or grey lacquer. Please state in the order!

Wardrobe examples for (functional) hinge-door wardrobes

Clothes/niche hallway unit Hinge-door wardrobes



- Hinge-door wardrobes and functional hinge-door wardrobes can be planned endlessly and combined with one another
- Optionally available with many different handles
- Mirror fronts for hinge-door wardrobes against surcharge
- Wardrobe height: 268.0 cm
 - Unit outside widths:
 - 52, 82, 102, 152 cm (basic units)
 - 50, 80, 100, 150 cm (extension units)
- Unit inside widths: 48, 78, 98 cmOutside depth: 61.3 cm
- Inside depth: 56.0 cm

Height, width and depth reductions for hinge-door wardrobes

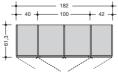
 Height reductions at intervals of 1 mm, width and depth reductions at intervals of 1.0 cm without surcharge.

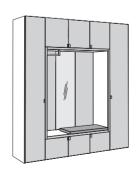
Height and depth reductions for functional hinge-door wardrobes

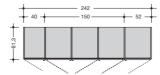
- Height reductions (done on upper doors):
 - Above the niche between 268.0 and 247.2 cm hinge-doors are still fitted. Above the niche between 247.1 and 224.0 cm a fixed cover panel is fitted (compartments not accessible).
- Depth reductions are possible up to a max. 12.0 cm. In this case drawers with a frame depth of 38.0 cm are fitted.
- Width reductions are not possible.

Clothes/niche hallway unit Functional hinge-door wardrobes

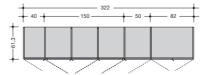












The niche of the functional hingedoor wardrobes can be fitted out partly or completely with seat upholstery and/or niche mirrors.

Clothes rods can be fitted lengthwise or transversely at the top of the niche.

If the clothes rod is fitted lengthwise and/or the clothes/ niche hallway unit is required in a special depth, then it is not possible to fit integrated LED spotlamps.

Hinge-door wardrobes

Height: 268.0 cm Width: see table Depth: 61.3 cm

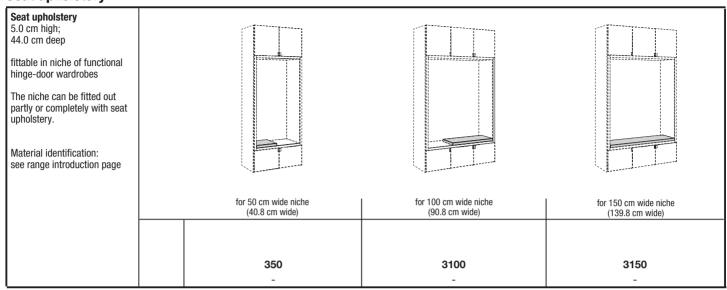
milige-door wardrobes					Depth: 61.3 cm	
Basic units with 2 outer side-sections (each 2 cm thick)	h = 1=0.5		Extension units with 1 cent partition (2 cm thick)	re		Surcharge for mirror Each wardrobe door
For each wardrobe combination, the first element on to considered to be the basic unit, incorporating both our sections. One can only include one basic unit in each When adding on extension units, the right-hand side-semployed as the end side-section.	he left is eer side- combination. section is					can be optionally fit- ted with a mirror for which a surcharge is made.
Single-door unit, left or right, 42 cm wide			Single-door unit, left or right, 40 cm wide			
+42+ E E E	Price gr.	A03011 L A03012 R - -	+40+ + £ £ 19 + R	Price gr.	A01011 L A01012 R - -	
Single-door unit, left or right, 52 cm wide			Single-door unit, left or right, 50 cm wide			
+ 52 + + 52 + L	Price gr.	A3011 L A3012 R - -	+ 50 + + 50 + R	Price gr.	A1011 L A1012 R - -	Please mark exactly in the front sketch or state in the order (from the left) which hinge-doors are to be fitted with a mirror. Surcharge for mirror per hinge-door:
Twin-door unit, 82 cm wide			Twin-door unit, 80 cm wide			
82 + 82 +	Price gr.	A0302 - -	+ 80 + 80 + 80 + 80 + 80 + 80 + 80 + 80	Price gr.	A0102 - -	
Twin-door unit, 102 cm wide			Twin-door unit, 100 cm wide			
102	Price gr.	A302 - -	100	Price gr.	A102 - -	

Functional hinge-door wardrobes

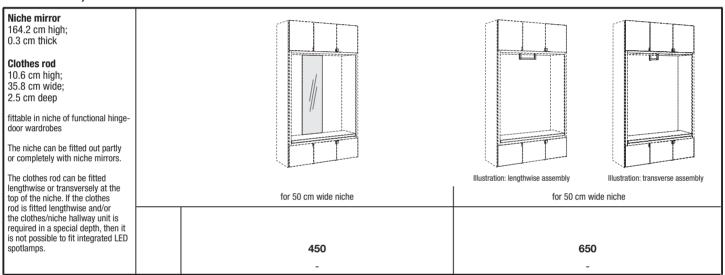
Height: 268.0 cm Width: see table Depth: 61.3 cm

						Depth: 61.3 cm		_
Basic units with 2 outer side-sections (each 2 cm thick) For each wardrobe combination, the first element on the second	he left is	above and below niche: doors	above niche: doors below niche:	Extension units with 1 cempartition (2 cm thick)	tre	above and below niche: doors	above niche: doors below niche:]
For each wardrobe combination, the first element on t considered to be the basic unit, incorporating both out sections. One can only include one basic unit in each when adding on extension units, the right-hand side-section.	er side- combination. ection is		drawers				drawers	
empoyed as the end side-section.								
Single-door unit, left or right, 52 cm wide				Single-door unit, left or right, 50 cm wide				
Hillustration:		A3171 L A3172 R	A3181 L A3182 R	+50+ E ² 19		A1171 L A1172 R	A1181 L A1182 R	
Door below niche	Price gr. I		- -		Price gr.	<u>-</u>	- -	
Twin-door unit, 102 cm wide	11	-	-	Twin-door unit, 100 cm wide		-	-	1
Illustration: Doors below niche	Price gr.	A327 -	A328 - -	100 + 8:19 +	Price gr.	A127 - -	A128 - -	
Triple-door unit, 152 cm wide	"	-	-	Triple-door unit, 150 cm wide	"	-	<u> </u>	1
52 100	as illustr. v. versa	A3371	A3381	+50 + 100 + 25	as illustr. v. versa	A1371	A1381	
Illustration: Doors below niche	Price gr.	A3372 -	A3382 -		Price gr.	A1372 -	A1382 -	
	II		- R = Door hinge left/	<u> </u>	II	-	-	43


Seat upholstery



Niche mirror, clothes rod



Lamps



NEW Radio remote control with change of colour temperature

The lamps are normally operated by an external foot switch. The colour temperature of the LED lamps is cold white if a foot switch is used. A 4-channel radio remote control is also available as an alternative, which is charged extra. Several lamps can be operated with each of the 4 channels. All 4 channels can be dimmed separately at the push of a button. The colour temperature of all 4 channels can be set to any level from cold white (approx. 6500 kelvin = the basic setting of the LED lamps) to warm white (approx. 2700 kelvin). If warm white is required, a radio remote control must be ordered. It is also possible to switch all channels on and off simultaneously with the "all on" or "all off" buttons. The radio remote control consists of one transmitter and one receiver. If several receivers are required because of the arrangement of the units, these and the corresponding cables are provided ex-works (no surcharge). The foot switch is omitted when the radio remote control is used.



2119

		for wardrobe inside widths	Type no.	
	Fitted shelf 2.3 cm thick	38 cm 48 cm 78 cm 98 cm	79002 79003 79004 79006	- - - -
	Extendable fitted shelf 7.2 cm high	48 cm 78 cm 98 cm	79403 79404 79406	- - -
	Surcharge for extendable fitted shelf in special width		99910	-
	Illuminated LED shelf 2.9 cm thick; with LED-lamp; with automatic switch and motion detector This luminaire contains builtin LED lamps of the energy classes A++ to A. The lamps cannot be changed in the luminaire. 12 V; 3.4-9.0 W	38 cm 48 cm 78 cm 98 cm	79332 79333 79334 79336	
	Presentation shelf 2.3 cm thick; with extra slat on the front rim, 6.0 cm high Fitted height: approx. 17.5 cm when fitted at an angle	48 cm 78 cm 98 cm	79503 79504 79506	- - -
~~	Protective mat of silver-coloured plastic; for presentation shelves	48 cm 78 cm 98 cm	79563 79564 79566	- - -
	Clothes rod chrome, uniform tubular metal with two supports	38 cm 48 cm 78 cm 98 cm	79012 79013 79014 79016	- - - -
	Inside mirror fitted on the inner side of 268.0 cm high and 50 cm wide hinge-doors Please state clearly in the order which hinge-doors are to be fitted with an inside mirror.		79154	-

	for wardrobe inside widths	Туре по.	
Centre partition kit for wardrobes with unit inside widths of 78 and 98 cm, consisting of: 1 centre partition (153.0 cm high); 2 constructional shelves 48 cm wide (fitted optionally left or right) for 78 cm width: 48 cm wide compartment with 2 constructional shelves; 28 cm open compartment for 98 cm width: 48 cm wide compartment with 2 constructional shelves; 48 cm open compartment Additional extras: 48 cm wide fitted shelves, clothes rods and sets		79130	-
Clothes lift Twin-arm, aluminium-coloured, swing-out clothes rod with brake mechanism Max. load: 10 kg	78 cm 98 cm	79184 79186	-

Sets of drawers Sets of drawers as a complete unit consisting of top cover shelf, block sides and different drawers. If sets of drawers are stacked, the cover shelf of the bottom set of drawers is omitted and can be deducted from the price. A cover for a set of drawers must be fitted for mounting the units as stand-alone units at one side. If 2 sets of drawers are fitted adjacently please use the centre partition kit. Accessories: see page 49!				Type no.	
	Set 1 1 drawer with wooden front	Total height: 21.5 cm	48 cm 78 cm 98 cm	60013 60014 60016	- - -
	Set 2 1 drawer with glass front	Total height: 21.5 cm	48 cm 78 cm 98 cm	60023 60024 60026	- - -
	Set 3 1 shoe drawer	Total height: 40.7 cm	78 cm 98 cm	60034 60036	-
	Set 4 2 drawers with wooden front	Total height: 40.7 cm	48 cm 78 cm 98 cm	60043 60044 60046	- - -
	Set 5 1 drawer with glass front 1 drawer with wooden front	Total height: 40.7 cm	48 cm 78 cm 98 cm	60053 60054 60056	- - -
	Set 6 2 drawers with glass front	Total height: 40.7 cm	48 cm 78 cm 98 cm	60063 60064 60066	4

cked, the cover shelf of the must be fitted for mounting	ets of drawers ets of drawers as a complete unit consisting of top cover shelf, block sides and different drawers. If sets of drawers are sta- ked, the cover shelf of the bottom set of drawers is omitted and can be deducted from the price. A cover for a set of drawers nust be fitted for mounting the units as stand-alone units at one side. If 2 sets of drawers are fitted adjacently please use the entre partition kit. Accessories: see page 49!		for wardrobe inside widths	Туре по.	
	Set 7 3 drawers with wooden front	Total height: 59.9 cm	48 cm 78 cm 98 cm	60073 60074 60076	- - -
	Set 8 1 drawer with glass front 2 drawers with wooden front	Total height: 59.9 cm	48 cm 78 cm 98 cm	60083 60084 60086	- - -
	Set 9 2 drawers with glass front 1 drawer with wooden front	Total height: 59.9 cm	48 cm 78 cm 98 cm	60093 60094 60096	- - -
	Set 10 1 drawer with wooden front 1 shoe drawer	Total height: 59.9 cm	78 cm 98 cm	60104 60106	- -
	Set 11 4 drawers with wooden front	Total height: 79.1 cm	48 cm 78 cm 98 cm	60113 60114 60116	- - -
	Set 12 1 drawer with glass front 3 drawers with wooden front	Total height: 79.1 cm	48 cm 78 cm 98 cm	60123 60124 60126	- - -

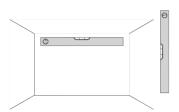
Accessories The drawers in the sets of drawers can be fitted with drawer compartments.			for wardrobe inside widths	Type no.	
	Drawer compartment A We recommend only fitting these compartments in drawers with glass fronts. 5.6 cm high Number of compartments for 48 cm width: 12 for 78 cm width: 24 for 98 cm width: 32		48 cm 78 cm 98 cm	49283 49284 49286	- - - -
	Drawer compartment B We recommend only fitting these compartments in drawers with glass fronts. 5.6 cm high Number of compartments for 48 cm width: 6 for 78 cm width: 15 for 98 cm width: 15		48 cm 78 cm 98 cm	49293 49294 49296	- - -
	Cover for sets of drawers	for 1 Raster height	48 cm 78 cm 98 cm	40413 40414 40416	- - -
		for 2 Raster height	48 cm 78 cm 98 cm	40423 40424 40426	- - -
		for 3 Raster height	48 cm 78 cm 98 cm	40433 40434 40436	- - -
		for 4 Raster height	48 cm 78 cm 98 cm	40443 40444 40446	- - -

MULTI-DIELE E 12.2019 49

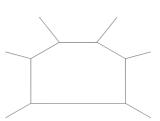
Technical notes on clothes/niche hallway unit

If the on-site situation has been clarified (also see the following page), the required dimensions must be calculated. The situation/view is the key here.

View 1 right-angled



View 2 with 1 or 2 slopes



1.) Floor

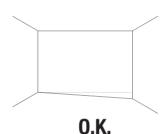
Example 1

Floor absolutely horizontal = everything 0.K.



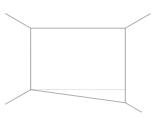
Example 2

Floor (with absolutely horizontal ceiling) has max. 8 mm height difference per metre length = everything 0.K.



Example 3

Floor has more than 8 mm height difference per metre length = this difference must be equalised effectively on-site. If both the floor and ceiling betray differences in height, the sum of these height differences per metre length must not exceed 8 mm.



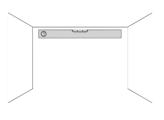
Not O.K.

Difference must be balanced effectively on-site.

2.) Ceiling

Example 4

Ceiling absolutely horizontal = everything 0.K.

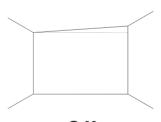


0.K.

0.K.

Example 5

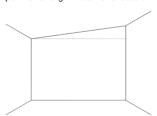
Ceiling (with absolutely horizontal floor) has max. 8 mm height difference per metre length



0.K.

Example 6

Ceiling has more than 8 mm height difference per metre length = this difference must be equalised effectively on-site. If both the floor and ceiling betray differences in height, the sum of these height differences per metre length must not exceed 8 mm



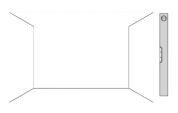
Not O.K.

Difference must be balanced effectively on-site (e.g. with panel material; see here the following double page).

3.) Walls

Example 7

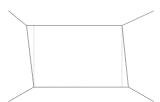
Walls absolutely vertical = everything 0.K.



0.K.

Example 8

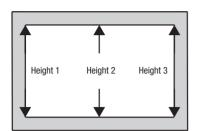
Walls are not vertical = this difference must be equalised effectively on-site.



Not O.K.

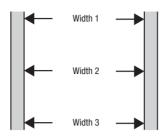
Difference must be balanced effectively on-site (e.g. with panel material; see here the following double page).

Measuring heights



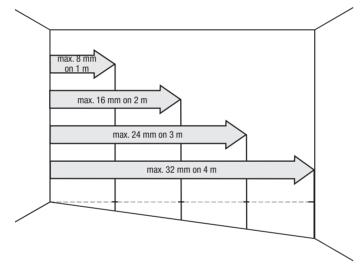
Please measure height 1 and height 3 in each corner

Measuring widths



Please state all measurements in millimetres. Warm corners must be straightened on-site before measuring. Please always check all walls for quality and to see if they are exactly straight.

Maximum tolerances



The on-site situation must be checked before you can calculate the individual sizes of the furniture units.

1.) Floor

The floor must be checked to see if it is horizontal using a spirit level. An absolutely horizontal floor (see example 1) is best. The MULTI-DIELE clothes/niche hallway unit, however, will permit height differences in the floor of a **maximum 8 mm per 1 m length** (i.e. 16 mm for a max. width of 2 m, 24 mm for a max. width of 3 m, etc.; see example 2). The various maximum tolerances cannot be added up.

If the maximum tolerance value of 8 mm per 1 m length is exceeded (see example 3), this difference must be equalised suitably on-site.

2.) Ceiling

The ceiling must be checked to see if it is horizontal using a spirit level. An absolutely horizontal ceiling (see example 4) is best. The MULTI-DIELE clothes/niche hallway unit, however, will permit height differences in the ceiling of a **maximum 8 mm per 1 m length** (i.e. 16 mm for a max. width of 2 m, 24 mm for a max. width of 3 m, etc.; see example 5). The various maximum tolerances cannot be added up.

If the maximum tolerance value of 8 mm per 1 m length is exceeded (see example 6), this difference must be equalised suitably on-site.

3.) Walls

The walls must be checked to see if they are vertical using a spirit level. The walls must be absolutely vertical (see example 7). If they are not (see example 8), this difference must be equalised suitably on-site.

Important notes: Generally speaking, you as a dealer/qualified fitter are responsible for the correct wall mounting of the units. That is why wall mounting should only be carried out by properly trained and qualified fitters. hülsta supplies materials for mounting units on walls for nearly all the units and which should be used for safety and for constructional reasons. The assembly materials supplied by hülsta (plugs, screws) are only suitable for fitting components on to concrete in firmness class C12/15.

For other materials (please see separate materials table in the wall composition chapter) we provide you with an assembly mortar set as an extra order. Please note that this assembly mortar set is also only suitable for the materials listed in the materials table. If walls are made up of other materials (e.g. plastered or lighter wall materials), one should use another method of mounting better suited to the load on site. Please note that if the units are not mounted properly on the wall, there is a risk of the units falling down or tipping over – especially when alternative mounting materials acquired on site have been used. For the reasons stated above it is absolutely essential to enquire about the composition of any walls before signing any contracts.

Radio remote control with change of colour temperature

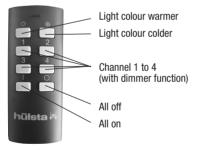
The lamps are normally operated by an external foot switch. The colour temperature of the LED lamps is cold white if a foot switch is used. A 4-channel radio remote control is also available as an alternative, which is charged extra. Several lamps can be operated with each of the 4 channels. All 4 channels can be dimmed separately at the push of a button. The colour temperature of all 4 channels can be set to any level from cold white (approx. 6500 kelvin = the basic setting of the LED lamps) to warm white (approx. 2700 kelvin). If warm white is required, a radio remote control must be ordered. It is also possible to switch all channels on and off simultaneously with the "all on" or "all off" buttons. The radio remote control consists of one transmitter and one receiver. If several receivers are required because of the arrangement of the units, these and the corresponding cables are provided ex-works (no surcharge). The foot switch is omitted when the radio remote control is used.

The following points must be noted with the radio remote control:

- The receiver must be positioned behind a rear wall or under plinth shelves (at least 20 mm space required under plinth shelves).
- The total wattage power of all lamps included per receiver must not exceed 30 W.
- 4 channels = 4 light groups
- 1 light group = x lights
- All lamps within a light group can be dimmed to the same brightness.
- The change of the colour temperature takes place for all lamps in all light groups.
- The radio remote control is not suitable for equipment operating on 110 V

Please be sure to note the operating and programming instructions!

4-channel radio remote control with change of color temperature



4-channel radio remote control with change of color temperature

Type **2119**

52

Examples of use (schematic diagrams)

Example 1

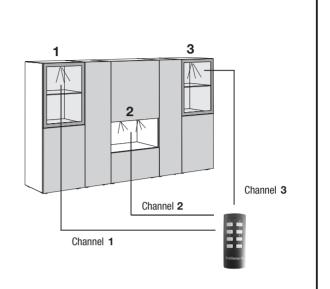
Lights inside a unit

Channel 1 operates (and dims) all the lights in light group 1, i.e. the LED spotlamp in the left cabinet

Channel 2 operates (and dims) all the lights in light group 2, i.e. the LED spotlamps in the open compartment

Channel 3 operates (and dims) all the lights in light group 3, i.e. the LED spotlamp in the right cabinet

The total wattage power of all lamps included per receiver must not exceed 30 W. The change of the colour temperature takes place for all lamps in all light groups.



Example 2

Lights in units set apart

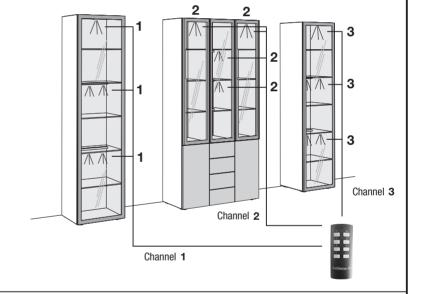
Channel 1 operates (and dims) all the lights in light group 1, i.e. the LED spotlamp and the LED light panels in the left cabinet

Channel 2 operates (and dims) all the lights in light group 2, i.e. the LED spotlamps and the LED light panels in the centre cabinet

Channel 3 operates (and dims) all the lights in light group 3, i.e. the LED spotlamp and the LED light panels in the right cabinet

Notes:

The total wattage power of all lamps included per receiver must not exceed 30 W. The change of the colour temperature takes place for all lamps in all light groups.



Example 3

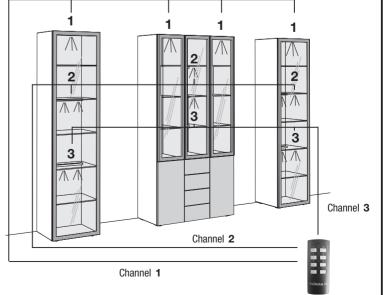
Lights in units set apart

Channel 1 operates (and dims) all the lights in light group 1. i.e. the LED spotlamps in the left, centre and right cabinet

Channel 2 operates (and dims) all the lights in light group 2, i.e. the top LED light panels in the left, centre and right cabinet

Channel 3 operates (and dims) all the lights in light group 3, i.e. the bottom LED light panels in the left, centre and right cabinet

The total wattage power of all lamps included per receiver must not exceed 30 W. The change of the colour temperature takes place for all lamps in all light groups.



Special heights, special widths, special depths



Special heights

- Hinge-, folding- and sliding-door wardrobes can be reduced in height at intervals of 1.0 cm.
- Below eye-level we recommend fitting a top cover shelf made of panelling material.

 Places state in order!
- Special heights in stepped versions (not possible on sliding-door wardrobes) at a surcharge.

Surcharge per step:

00030



Special widths

Only applies to hinge- and folding-door wardrobes

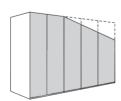
- Single-door units, left or right hinges, can be reduced down to 25 cm width (apart from profiled doors).
- Twin-door units can be reduced at both sides down to 50 cm total width (apart from profiled doors).
- Interior fittings such as drawers and other fittings cannot be reduced in width.
- For notes on width reductions on MULTI-FORMA II sliding-door wardrobes please see special-sized products for MULTI-FORMA II!

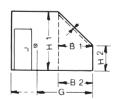


Special depths

- · Depth reductions are made on side sections, plinths, cornices and shelves.
- Interior fittings such as drawers and other fittings cannot be reduced in depth.
- A max. reduction of 30.0 cm is possible on hinge- and folding-door wardrobes.
- A max. reduction of 9.0 cm is possible on profiled hinge-doors.
- For sliding-door wardrobes, a max. reduction of 30.0 cm is possible (max. 18 cm in combination with the electrical opening system for MULTI-FORMA II).
- Please note that for technical production reasons not every special depth can be achieved:
 - 2.5 cm standard reduction between 0 and 2.5 cm
 - 5.0 cm standard reduction between 4.5 and 5.0 cm
 - 27.5 cm standard reduction between 27.0 and 27.5 cm

Notes on calculating sizes of sloping units





Side sloping

Sloping is only possible on single-door units. The door hinge (left or right) is positioned on the taller outer side of the unit.

Measurements required:

H 1 = Room height

H 2 = Height of slope (If a space is required between the wall and the wardrobe/unit,

please state the exact distance.)

B 1 = Width of slope

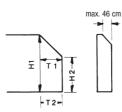
B 2 = Width of slope

G = Total width S = Wardrobe width

Please note!

- If the slope cuts across the position of a handle, the handle of this door only is positioned further down in production.
- As floors, ceilings and walls are never exactly straight, the exact room size must be measured using a spirit level.
- If a cornice is fitted, please state if this is to be continued in the sloping section.





Rear sloping

Rear sloping is possible on all wardrobe units.

Measurements required:

H 1 = Room height

H 2 = Height of slope (If a space is required between the wall and the wardrobe/unit,

please state the exact distance.)

T 1 = Depth of slope

T 2 = Depth of slope

Special-sized products

panel is fitted (compartments not accessible).

Special heights:

Height reductions for functional hinge-door units are done on the upper

doors. Above the niche between 268.0 and 247.2 cm hinge-doors are still fitted. Above the niche between 247.1 and 224.0 cm a fixed cover

Special articles

Wardrobe doors are also available as separate units and are charged as follows:

For 1 hinge-door/folding-door wing: 50% of the concerning 1-door hinge-door extension unit

For 1 sliding-door including mechanism: 35% of the twin-door sliding-door wardrobe

For door superstructures, type **100** (max. 98 cm wide, only for assembly between wardrobes): 100% of twin-door hinge-door extension unit

Special widths:

for single-door unit - Wood/high-gloss lacquer for single-door unit - Mirror - Wood/high-gloss lacquer for twin-door unit - Wirror - Without surcharge without surcharge

without surcharge without surcharge **Panels** for side and top covering of fitted wardrobes (not possible for high-without surcharge gloss versions; support construction and fitting materials must be acquired

Special widths are not possible for functional hinge-door wardrobes

When ordering extra fitted shelves and clothes rods

For veneered/lacquered versions (max. 268.0 cm long, max. 59.0 cm wide, 2.0 cm thick)

Basis charge per order: 9901 + price per m² - lacquer 990 without surcharge + price per m² - veneer 990 -

Special depths:

er unit 0007 without surcharge

^e Edge veneer

for veneered/lacquered versions per m. length 9902

When ordering extra fitted shelves

Depth reduced by 12 cm

Size reduction per fitted shelf

Size reduction per clothes rod

Size reduction per fitted shelf

without surcharge

without surcharge

without surcharge

without surcharge

Functional hinge-door units

9991

9992

9993

00071

165° hinges

Wardrobe doors can also be fitted with **165° hinges** against a surcharge (only possible on plain, straight hinge-doors). Please mark the doors

clearly in the order!

Side sloping:

Surcharge per unit 99941 -

Side sloping is not possible for functional hinge-door wardrobes.

Surcharge for 165° hinges per hinge-door:

Veneer match with fronts can not be guaranteed.

180

Rear sloping:

Surcharge per unit

9912

Rear sloping of functional hinge-door wardrobes on request.

High-gloss care set

Polish, polishing sponge and polishing cloth (incl. instructions) for protecting and maintaining the high-gloss surfaces 36

More special products are possible.

Please get in touch with your customer advisor.

Individual special-sized products

If the special-sized product that you require is so unusual that it cannot be illustrated with the many special sized products that we already provide and charge for, then we will quote you the price using a HK unit type factor. In your order please state for us the relevant enquiry number and the HK unit type factor stated.

HK

Special colours; Note on "Blue Angel" / Emissions label of DGM

Special colours

All the hülsta lacquer colours are possible for nearly all the hülsta ranges. Availability and prices on request.

Note on "Blue Angel" (RAL-UZ 38) and Emissions label of DGM (Class A)

It is possible that the requirements of the "Blue Angel" and the DGM Emissions Label cannot be met by some of the lacquer colours in price groups II and III (see here the different lacquer versions in the NURIA range), depending on the colour mix (surface ratio of these colours in the corresponding order). However, the legal requirements are definitely met in all cases!

NEO / TETRIM / GENTIS MULTI-DIELE

Special-sized products

Special-sized products are possible on request. Please get in touch with your customer advisor.

Special articles

Cover panels

for side and top panelling of fitted wardrobes (support construction and fitting materials must be acquired on site).

Basic price per order + price per m² lacquer or veneer Veneer match with fronts can not be guaranteed. 9901 990

Rim veneer

superimposed ex works or rims lacquered 9902 for veneer and lacquer versions per m. length

High-gloss care set

Polish, polishing sponge and polishing cloth (incl. instructions) 36 for protecting and maintaining the high-gloss surfaces

Individual special-sized products

If the special-sized product that you require is so unusual that it cannot be illustrated with the many special sized products that we already provide and charge for, then we will quote you the price using a HK unit type factor. In your order please state for us the relevant enquiry number and the HK unit type factor stated.

HK

Special colours; Note on "Blue Angel" / Emissions label of DGM

Special colours

All the hülsta lacquer colours are possible for nearly all the hülsta ranges. Availability and prices on request.

Note on "Blue Angel" (RAL-UZ 38) and Emissions label of DGM (Class A)
It is possible that the requirements of the "Blue Angel" and the DGM Emissions Label cannot be met by some of the lacquer colours in price groups II and III (see here the different lacquer versions in the NURIA range), depending on the colour mix (surface ratio of these colours in the corresponding order). However, the legal requirements are definitely met in all cases!

Important notes MULTI-DIELE

Wall composition / assembly instruction

Important notes:

The composition of walls must be ascertained before concluding a contract and be checked by a qualified fitter before assembly takes place.

Assembly may only be carried out by a qualified fitter under careful observation of the assembly instructions.

The plastic Rawl plugs supplied by hülsta as a standard set are only suitable for concrete \geq C12/15, if the wall composition and compression strength corresponds to the table below. Under no circumstances must a unit be assembled on light masonry.

Furthermore, we provide a mounting set with assembly mortar for the types of walls listed below (see assembly mortar set below). Again, assembly must be carried out by a qualified fitter under careful observation of the wall composition and assembly instruction. The compression strength levels stated below must be met under all circumstances.

Materials table

with a description of which sets are to be used with the following types of walls:

Standard set	Assembly mortar set only suitable for the materials stated below!					
Concrete C12/15 Compression strength ≥ 15 N/mm ²		Building bricks Mz 12 Compression strength ≥ 12 N/mm ²		Solid blocks of light concrete V2 Compression strength ≥ 2 N/mm ²		
		Limestone blocks KS 12 Compression strength ≥ 12 N/mm ²		Perforated blocks of light concrete Hbl 2 Compression strength \geq 2 N/mm ²		
		Perforated sand lime bricks KSL12 Compression strength ≥ 12 N/mm²		Aerated concrete PP2 Compression strength ≥ 2 N/mm²		
		Vertically perforated bricks HLz 12 Compression strength $\geq 12 \text{ N/mm}^2$ Bulk density $\geq 1.0 \text{ kg/dm}^3$				

A different and more suitable type of mounting must be chosen by a qualified fitter in all other cases. hülsta cannot accept any responsibility for the choice of any other types of mounting! Please note that if the units are not mounted properly on the wall, there is a risk of the units falling down or tipping over — especially when alternative mounting materials acquired on site have been used. Generally speaking, you as a dealer/qualified fitter are responsible for the correct wall mounting of the units.



Mounting sets

Labelling in type list drawings / assembly notes for wall units

The majority of units have two wall mounting points (= number of support boards), if these are to be fitted as wall units. This is not explicitly mentioned in the type list. If a different number of wall mounting points (= support boards) is required, this is marked in the drawings in the type list with numbers in black boxes. Every support board requires four mounting screws.

3 = 3 support boards

4 = 4 support boards, etc.

One assembly mortar set is sufficient for up to a maximum of 3 support boards or 4 wall side-panels.

Important note: Depending on the composition of the wall (see wall types illustrated above), assembly must be carried out using the special assembly mortar set and a standard trade mastic tool which are the basic essentials for safe and clean workmanship.

Standard set

The standard set consists of 4 plastic Rawl plugs and 4 mounting screws and is sufficient for 1 support board. The standard sets are included in the packet of fittings to match the number of support boards.

Assembly mortar set for up to a maximum of 3 support boards consisting of:

9x injection retaining sleeve

9x screw-in sleeve

1x injection cartridge 2x static mixer

1x assembly instructions

Please use the mounting screws from the standard set (supplied free of charge).

Example of order:

- Add up number of support boards for all existing unit types
- Divide the sum by "3"
- Round up the result to a full number
- = Number of assembly mortar sets required

M2

_

Your Hotline to hülsta

Do you have any questions or require any alterations to your order confirmation?
Do you have any questions on our products or your current order?
Do you have any complaints about supplied goods or required replacement parts?
Contact Telephone: +49 (0) 2563 / 86-1627 • email: orders@huelsta.com

Do you have any questions, suggestions or wishes for the hülsta product seminars? Contact Telephone: +49 (0) 2563 / 86-1493 • email: produktschulungen@huelsta.de

hülsta Planning Service

Lots to do? A customer wants his project finished and you haven't got enough time? Or the project is so complex that it will take too much time?

This is exactly the kind of situation we created the hülsta Planning Service for. hülsta's employees create the required project for you at short notice. Based on your information, we implement the project perfectly with all views and a complete order list ready for immediate forwarding to the customer.

The hülsta check list (available at https://www.huelsta.com/einrichtungsberatung/) makes it all really easy for you. You won't forget anything with this list and the customer receives a project he will be thrilled about as quickly as possible.

hülsta Planning Service

Tel.: +49 (0) 2563 / 86-1060 Fax: +49 (0) 2563 / 86-1000 Mail: Planungsservice-Handel@huelsta.de Workdays from 8.00 a.m. until 6.00 p.m.

Special wishes? Come to us!

Maximum individuality! – Maximal flexibility! – hülsta makes most of your special wishes possible. And if you do have a wish which is not quite so easy to implement, just give us a call or send us a mail or a fax. We have our own hülsta "Special Wishes Team" who are there to help you realise just these customer requests. These colleagues are professionals when it comes to special products. They plan and calculate the products possible for you and even develop an alternative suggestion if the idea should turn out to be technically impossible.

Here is an overview of the hülsta range of special wishes:

- A lot of special products can be ordered simply via the type list
- Special-sized products are planned simply and professionally
- Competent colleagues advise you by phone, by fax and by mail
- You will be sent alternative suggestions if the idea is technically impossible
- Many special-sized products are available without a surcharge
- Specially qualified carpenters and technicians implement your plans perfectly

hülsta Special Wishes Team

Tel.: +49 (0) 2563 / 86-1060 Fax: +49 (0) 2563 / 86-1417 Mail: Sonderwunsch@huelsta.com

We are open Saturdays for you, too!

Our Saturday hotline is available at the following times and periods:

- 15th April 15th September from 10.00 a.m. until 4.00 p.m.
- 16th September 14th April from 10.00 a.m. until 6.00 p.m.

Telephone: +49 (0) 2563 / 86-1800

On working days the hülsta Sales Department is available all day from 8.00 a.m. until 6.00 p.m.

hülsta MULTI-DIELE

Stand: E 12. 2019

Design and concept legally protected, subject to error and alterations to construction, colour and materials by way of technological progress.

hülsta-werke · Karl-Hüls-Straße 1 · D-48703 Stadtlohn Tel. +49 (0) 2563 / 86-0 · Fax +49 (0) 2563 / 86-1000 www.huelsta.com

