

now! minimo

They grow up so quickly - so it's just as well the furniture can adapt accordingly. now! minimo has been designed as a baby's and young children's range for minis of all sizes: it not only provides space for your baby's dreams and for changing nappies, it accompanies the child through its first steps in life with a twinkle in the eye. By changing the set of handles now! minimo converts into a beautifully formed junior's room. Rounded edges and handles ensure safety, convertible units ensure long-term use and some loving details provide the inspiration for some wonderful bed-time stories.

Planning notes

F

Lists of versions

Versions Carcase and front





Versions

Melamine resin coated surface

Chest

(snow white, light rose, light blue) especially robust and expedient for young children's rooms due to the impervious and therefore hygienic surface which is also very easy to clean!

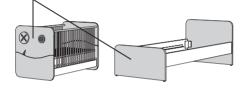
Console, bookcase

Carcase in carcase versions

Carcase in carcase versions

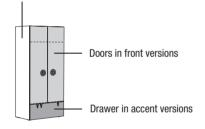
Baby's bed / bed

Baby's bed / bed in carcase versions



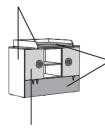
Wardrobes

Carcase and interior fittings in carcase versions



Nappy-changing chest (consisting of chest, nappy-changing unit and nappy-changing surface)

Carcase of the chest and nappy-changing unit in carcase versions



Nappy-changing surface with washable cover, design diamond taupe, drawer in accent versions

Front of the chest in front versions

- hülsta-SoftFlow: All drawers with auto pull-in feature with brake as fully pull-out units
- Since 1996, we are entitled to label all of our modular furniture and base frames with the strictly
 regulated "Blue Angel", which awards products that are low in emissions and especially environmentally friendly.
- Important note: Because orders are read automatically, the correct type number for the required unit
 must be stated in the order. Please be sure to remember this in the order!



Drawer in accent versions



Lower bookcase, wall shelf

Lower bookcase and wall shelf in carcase versions

Doors in front versions



Please be sure to see the "now! general" chapter on the following subjects:

- Important notes on including lighting
- Remote control unit for LED lamps
 IR repeater set for lowboards
- Cable aperture assembly set
 Flatscreen TV sizes overview
 Flap hinge
- Wall units
- Maximum loads
 Quality of walls / assembly instructions



Important note:

Because orders are read automatically, the correct type number for the required unit must be stated in the order. Please be sure to remember this in the order!

Planning step 2

Planning notes

Planning chests

Planning step 1

Planning step 2

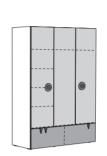




Choice of unit in the required version

Choice of optional accessories

- such as:
- Nappy-changing unit
 Nappy-changing surface
 Lower bookcase (only in combination
- with nappy-changing unit) Handle conversion set



Planning step 1

Planning a wardrobe

Choice of unit in the required version



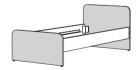
Choice of optional accessories such as

- Passepartout
- Handle conversion set
- Fitted shelves

Planning a bed

Planning step 1

Planning step 2



Choice of unit in the required version



Choice of optional accessories such as:

- Headboard/bedside top section

- Linen box
- Base frame - Mattress



Convertible baby's bed

Convertible baby's bed ... in the required version

Planning step 1

Baby's bed incl. 3 times height adjustable base frame, detachable bars and convertible sides; lying surface: 70 x 140 cm. Optionally with reversible mattress) with medium-soft baby's side and firm junior's side) or with minimo mattress.

Note: In the natural oak version the "tooth" is omitted in the bed.



... convertible to junior's bed The baby's bed is convertible to a junior's bed.



Versions **Carcase and front**

Snow white

Versions Accent

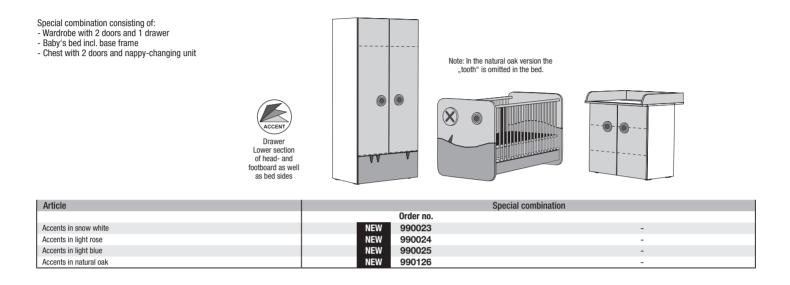
Snow white Light rose

Light blue

CCENT Natural oak (Veneer)

Special combinations

Special combinations are arrangements that are reduced in price. This price advantage is only available when the arrangement is ordered exactly as described. The special combinations can be enhanced by including accessories. These are charged extra.



Special combination consisting of:

- Wardrobe with 3 doors
 Baby's bed incl. base frame
- Chest with 3 drawers and nappy-changing unit
- CCEN Drawer Lower section of head- and footboard as well as bed sides

Drawer Lower section of head- and Lov

footboard as well as bed sides

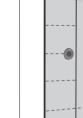














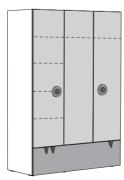



Article	Special combination		
	Order no.		
Accents in snow white	NEW 990043	-	
Accents in light rose	NEW 990044	-	
Accents in light blue	NEW 990045	-	
Accents in natural oak	NEW 990146	-	

0

Special combination consisting of:

- Wardrobe with 3 doors and 1 drawer
- Baby's bed incl. base frameChest with 3 drawers and nappy-changing unit



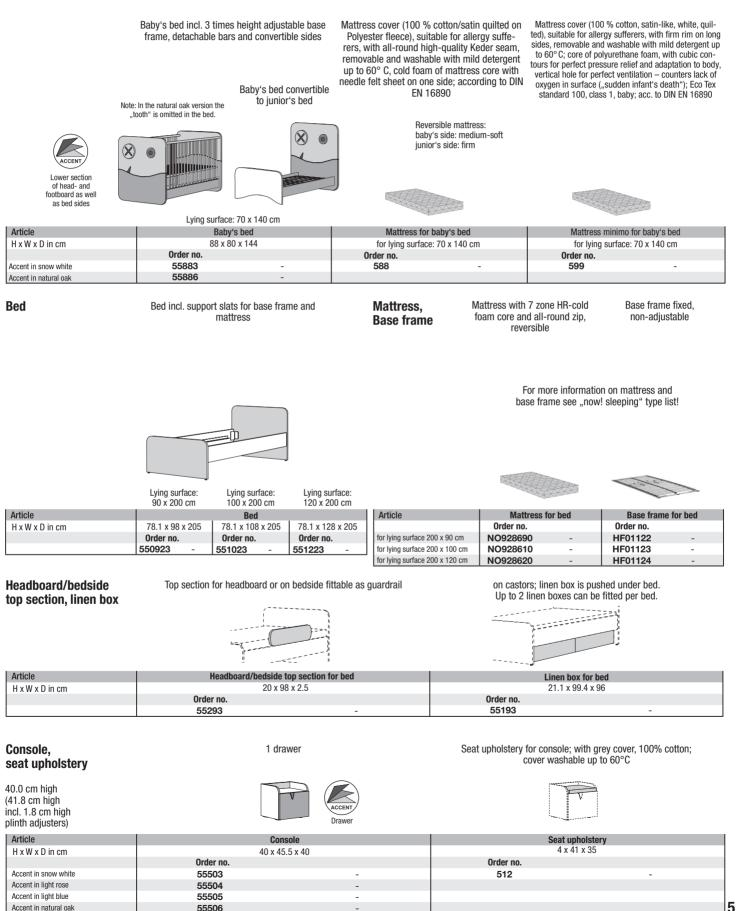






	Article	Special combination		
			Order no.	
	Accents in snow white	NEW	990063	-
	Accents in light rose	NEW	990064	-
_	Accents in light blue	NEW	990065	-
4	Accents in natural oak	NEW	990166	-

made in germany



5



Chests

93.3 cm high (95.1 cm high

Article

Chests,

93.3 cm high (95.1 cm high

Article

Versions **Carcase and front**

Snow white

Versions Accent

> Light rose Light blue

Snow white Natural oak (Veneer)

2 doors with 2 fitted shelves 2 doors with 1 fitted shelf, 3 drawers 1 drawer C 6 incl. 1.8 cm high plinth adjusters) Chest Chest Chest H x W x D in cm 93.3 x 90.2 x 53.1 93.3 x 90.2 x 53.1 93.3 x 90.2 x 53.1 Order no. Order no. Order no. Accent in snow white 55913 55903 55923 Accent in light rose 55904 55924 Accent in light blue 55905 55925 Accent in natural oak 55906 55926 2 doors with each 1 fitted shelf, 3 drawers 3 open compartments; lower bookcase only 1 drawer, 2 open compartments fittable in combination with nappy-changing lower bookcase unit (optionally left and/or right) ----------ø *6*t ≥= incl. 1.8 cm high plinth adjusters) Chest Chest Lower bookcase H x W x D in cm 93.3 x 135.2 x 53.1 93.3 x 135.2 x 53.1 93.3 x 18 x 22.5 Order no. Order no. Order no. Accent in snow white 55103 55933 55113 -Accent in light rose 55104 55934 Accent in light blue 55105 55935 Accent in natural oak 55106 55936

Nappy-changing units, nappy-changing surface

Nappy-changing units protruding from chest 18 cm at rear and 9 cm at front

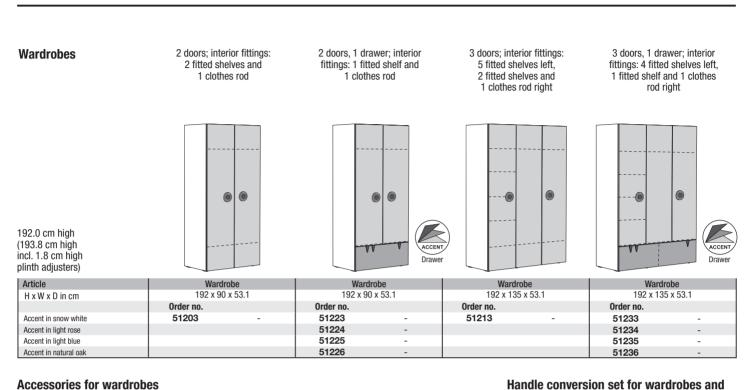
Nappy-changing facility type 2 up to 15 kg. We recommend the adjacent now! nappy-changing surface for the nappy-changing unit.

Nappy-changing surface with washable cover, design diamond taupe, with thermo fleece padding, safety by way of three-sided roll protection.

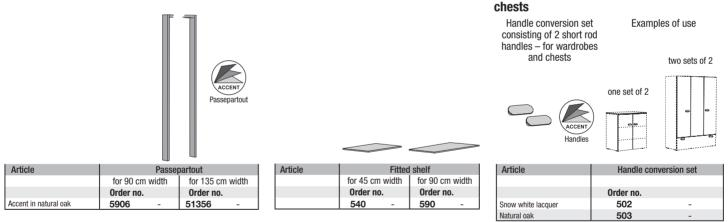
	for 90.2 cm wide chests	for 135.2 cm wide chests	
Article	Nappy-changing unit	Nappy-changing unit	Nappy-changing surface
H x W x D in cm	14 x 90.2 x 80	14 x 135.2 x 80	6 x 85 x 70
	Order no.	Order no.	Order no.
Accent in snow white	51903 -	51913 -	
Accent in diamond taupe			NEW 5996 -
6 Accent in natural oak	51906 -	51916 -	
			E 2 2020 now! minime

• • • made in germany

now!



Accessories for wardrobes

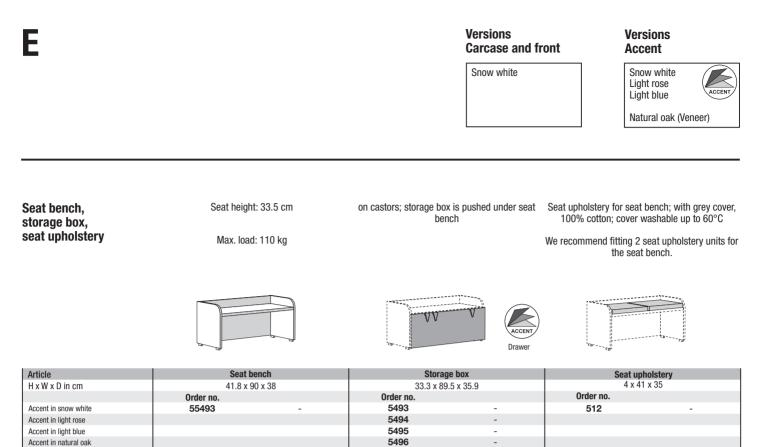


Bookcase, Wall hook in wall shelves, knobs look wall hook Wall shelf Wall shelf Wall hook Article Bookcase H x W x D in cm 173.8 x 45.5 x 33.5 32.2 x 90 x 23 2.6 x 70 x 25 Order no. Order no. Order no. Order no. Accent in snow white 500 51003 52903 -5703 --Accent in light rose 51004 Accent in light blue 51005

5706

now! minimo E 2.2020 51006

Accent in natural oak



Child's desk

Tabletop 4x height adjustable from 52.8 to 72.0 cm in intervals of 6.4 cm; knobs in standard natural oak



Total width incl. protruding knob: 111.4 cm

Article	Child's desk	
H x W x D in cm	76.5 x 105 x 75	
	Order no.	
	5113 -	

Sketch raster for the now! minimo range

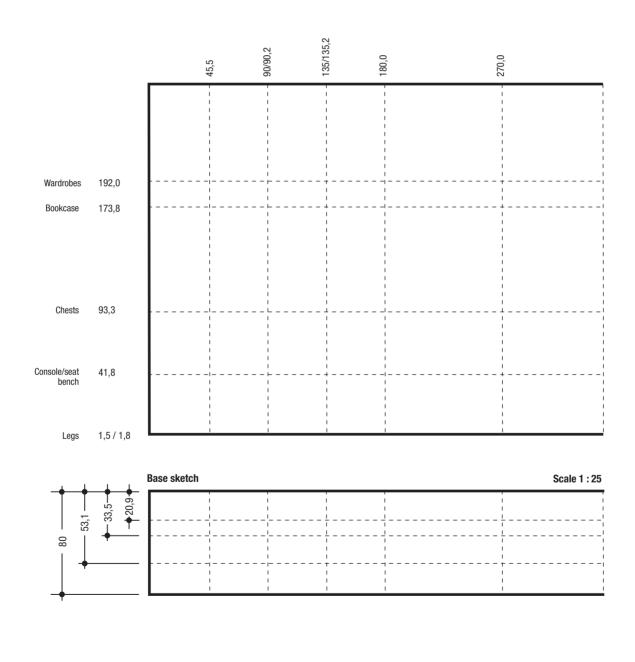
Please superimpose unlined paper and write firmly. In order to avoid slipping, use 2 paper clips or fold the edge of the drawing sheet.

Check list

- 1.) Do the sketch and the order match? Do the dimensions and the sketch match the type number? Are all type numbers correctly stated in the sketch? Can one see the position of door hinges?
 2.) Are all type numbers correct? Have you perhaps confused price and type numbers?
 3.) In combinations of versions: is it clear which units are to be delivered in which version?
 4.) Are all accessories such as fitted shelves etc. included in the sketch?

- 5.) Is this an additional order? If so, when was the original order? If possible, include a sketch on which the existing and new units are clearly marked.

Please also remember the planning notes on the introductory pages!



Important note!

Please do not forget to include the following details with each order. This avoids time-consuming correspondence and unnecessary delays in delivery.

Version(s)	Customer	Date	Commission

Wall fitting

Important notes:

Generally speaking, you as a dealer/qualified fitter are responsible for the correct wall mounting of the units. That is why wall mounting should only be carried out by properly trained and qualified fitters. hülsta supplies materials for mounting units on walls for nearly all the units and which should be used for safety and for constructional reasons. The assembly materials supplied by hülsta (plugs, screws) are only suitable for fitting components on to concrete in firmness class C12/15.

For other materials (please see next page) we provide you with an assembly mortar set as an extra order. Please note that this assembly mortar set is also only suitable for the materials listed in the materials table. If walls are made up of other materials (e.g. plastered or lighter wall materials), one should use another method of mounting better suited to the load on site. Please note that if the units are not mounted properly on the wall, there is a risk of the units falling down or tipping over – especially when alternative mounting materials acquired on site have been used.

For the reasons stated above it is absolutely essential to enquire about the composition of any walls before signing any contracts.

Further notes:

If 2 - 8 Raster (assembly) units are included as wall units, a maximum load per unit of 40 kg must not be exceeded for reasons of stability!

The wall units can only be fitted on absolutely solid walls. Light masonry is not suitable for this purpose.

If (assembly) units are stacked on top of one another, a wall bracket must be ordered for each stacked unit.

For each project please remember to leave a 2.0 cm gap at the top to be able to mount units.

Maximum loads

Maximum loads

Max. load of wooden and glass (fitted) shelves (up to 70.5 cm wide) and drawers: 25 kg

Max. load of wooden and glass (fitted) shelves (between 70.5 and 105.7 cm wide): 15 kg

Max. load of wooden and glass (fitted) shelves (from 105.7 cm wide): 10 kg

Max. load of cover shelves: 35 kg per metre length for floor units.

Please also note any maximum loads which may be stated in the type list for the individual units!

now!

Important notes

Wall composition / assembly instruction

Important notes:


The composition of walls must be ascertained before concluding a contract and be checked by a qualified fitter before assembly takes place. Assembly may only be carried out by a qualified fitter under careful observation of the assembly instructions.

The plastic Rawl plugs supplied by hülsta as a standard set are only suitable for concrete \geq C12/15, if the wall composition and compression strength corresponds to the table below. Under no circumstances must a unit be assembled on light masonry.

Furthermore, we provide a mounting set with assembly mortar for the types of walls listed below (see assembly mortar set below). Again, assembly must be carried out by a qualified fitter under careful observation of the wall composition and assembly instruction. The compression strength levels stated below must be met under all circumstances.

Materials table

with a description of which sets are to be used with the following types of walls:



A different and more suitable type of mounting must be chosen by a qualified fitter in all other cases. hülsta cannot accept any responsibility for the choice of any other types of mounting! Please note that if the units are not mounted properly on the wall, there is a risk of the units falling down or tipping over – especially when alternative mounting materials acquired on site have been used. Generally speaking, you as a dealer/qualified fitter are responsible for the correct wall mounting of the units.

Mounting sets

Labelling in type list drawings / assembly notes for wall units

The majority of units have two wall mounting points (= number of support boards), if these are to be fitted as wall units. This is not explicitly mentioned in the type list. If a different number of wall mounting points (= support boards) is required, this is marked in the drawings in the type list with numbers in black boxes. Every support board requires four mounting screws.

3 = 3 support boards	
4 = 4 support boards, etc.	

One assembly mortar set is sufficient for up to a maximum of 3 support boards or 4 wall side-panels.

Important note: Depending on the composition of the wall (see wall types illustrated above), assembly must be carried out using the special assembly mortar set and a standard cartridge applicator tool which are the basic essentials for safe and clean workmanship.

Standard set

The standard set consists of 4 plastic Rawl plugs and 4 mounting screws and is sufficient for 1 support board. The standard sets are included in the packet of fittings to match the number of support boards.

Assembly mortar set for up to a maximum of 3 support boards consisting of:	Example of order:	
ů –	Add up number of support boards for all existing unit types	
9x injection retaining sleeve 9x screw-in sleeve	• Divide the sum by "3"	
1x injection cartridge 2x static mixer	Round up the result to a full number	
1x assembly instructions Please use the mounting screws from the standard set (supplied free of charge).	 Number of assembly mortar sets required 	
		5555

now! minimo

Stand: E 2.2020

Design and concept legally protected, subject to error and alterations to construction, colour and materials by way of technological progress. © Copyright by hülsta · Imprimé en Allemagne · Printed in Germany

hülsta-werke · Karl-Hüls-Straße 1 · D-48703 Stadtlohn Tel. +49 (0) 2563 / 86-0 · Fax +49 (0) 2563 / 86-1000 www.now.huelsta.com

